# MIMO-3-12



ANTENNAS | MIMO-3-12 SERIES

## 2-IN-1 TRANSPORTATION & AUTOMOTIVE ANTENNA

410 - 3800 MHz; 2X2 LTE (MIMO), 5.8 dBi





410 - 470 MHz 698 -960 MHz:

1710 -2700 MHz

3400 -3800 MHz

2X2 MIMO



5.8 dBi

Chemical

Protection



Increase

x Mb/s

M2M Machine to

Machine



Omni-

Directional



410 - 470 MHz



4G LTF



5G Ready

3.5₺





-40°C to +80°C Fire Resistant CBRS Band







2-in-1 High performance multi frequency 2G/3G/4G/LTE antenna (5G Ready)

- 2X2 MIMO LTE
- Ultra-wideband, includes 450 MHz and 3.5 GHz CBRS bands
- Robust and water-resistant antenna (IP 68)
- Ideal for transportation and marine use
- Multi mounting options for easy installation

## **Product Overview**

The MIMO-3-12 is a 2-in-1 high performance multi frequency antenna within a single housing. The two cellular MIMO antennas (for 2G/3G/4G) covers the contemporary 698 MHz to 2700 MHz bands, as well as the new emerging LTE and 5G spectrum for 450MHz and 3.5GHz CBRS bands, which is becoming popular across the various international cellular network operators for LTE. The ultra-wideband performance of the antenna allows it to be used across different operators and technologies and is ready for future cellular technologies up to 3.8 GHz for 5G applications. The antenna exceeds the performance of most competitors due to the attention to the design of this high-performance antenna. The radiation patterns of all radiating elements provide an excellent balance between omnidirectionality, pattern diversity and good radiation abilities at the desired elevation. This is an important criterion for the transportation and marine market, which the antenna was specifically designed for. Main applications are for commercial/industrial vehicles, marine, M2M and other IoT systems using a wide range of radio technologies, while remaining futureproof over the wide frequency band.

1

## **Features**

- Ultra-wideband from 410 to 470 MHz, 698 to 2700 MHz and 3400 to 3800 MHz bands.
- Cleverly designed decorrelated antennas give superior MIMO performance in the cellular bands
- Above features maintained from 698 to 3800 MHz in relevant bands, including the 450 MHz
- Careful mechanical design provides ruggedness, corrosion, water, dust resistance (IP 68)
- Ground plane independent: MIMO-3 is designed with an internal ground plane, making the antenna suitable for implementation on all surface types.

## **Application Areas**

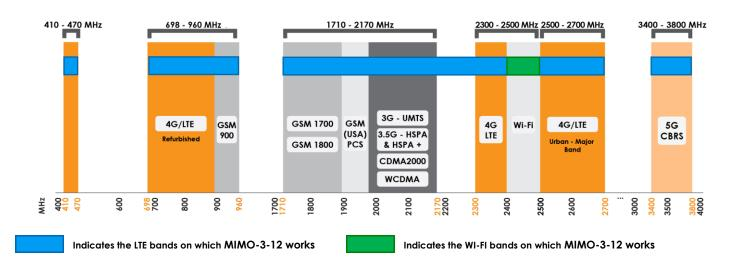
- Transport broadband, automation and telemetry for busses, utility, trucking and public safety vehicles
- Industrial factory automation, robotic machinery and other M2M systems telemetry
- Farming & agricultural automation such as M2M & IoT
- Broadband cellular distribution for marine / boats (inland and near costal vessels)
- Mining vehicles and machinery communications, telemetry and automation (M2M & IoT)





#### **Frequency Bands**

The MIMO-3-12 is suitable for the following Cellular frequency bands | 410-470 MHz | 698-960 MHz | 1710-2700 MHz | 3400-3800 MHz | and the following Wi-Fi frequency bands | 2400-2500 MHz |



## **Antenna Overview**

	(PLIE
Ports	1 & 2
SISO / MIMO	2x2 MIMO
Frequency Bands	410 – 3800 MHz
Polarisation	Linear (Vertical)
Peak Gain	5.8 dBi
Coax Cable Type	Twin HDF 195
Coax Cable Length	2m
Connector Type	SMA (M)

<sup>\*</sup>The coax cable & connector are factory mounted to the antenna

Gain (max):



**Electrical Specifications** 

410-470 MHz Frequency bands: 698-960 MHz

1710-2700 MHz 3400-3800 MHz

1 dBi @ 410-470 MHz 3.5 dBi @ 698-960 MHz

5.8 dBi @ 1710-2700 MHz

4 dBi @ 3400-3800 MHz

VSWR: ≤ 2.5:1 across 90% of the bands

10 W Feed power handling:

Input impedance: 50 Ohm (nominal)

Polarisation: Linear Vertical

0.232 dB/m @ 400 MHz Coax cable loss: 0.362 dB/m @ 900 MHz

0.514 dB/m @ 1800 MHz 0.533 dB/m @ 2400 MHz 0.603 dB/m @ 3000 MHz

DC short: Yes

**Product Box Contents** 

Antenna: A-MIMO-0003-V2-12

Threaded spigots (up to 60mm Mounting bracket: clamping thickness), adhesive

surface mounting & optional

magnetic mount

**Ordering Information** 

Commercial name: MIMO-3-V2-12

Order product code: A-MIMO-0003-V2-12

EAN number: 0707273470300 **Mechanical Specifications** 

**Product dimensions** 253 mm x 128 mm x 144mm

Packaged dimensions: 265 mm x 211 mm x 204 mm

Weiaht: 1.10 ka

Packaged weight: 1.21 kg

Radome material: UV Stable ASA

**Brilliant White** Radome colour: Pantone P 179-1 C

Mounting Type: Spigot, Surface with Magnetic

mount option

**Environmental Specifications, Certification & Approvals** 

Wind Survival: ≤220 km/h

Temperature Range (Operating): -40°C to +80°C

**Environmental Conditions:** Outdoor/Indoor

Water ingress protection ratio/standard: IP 68

Salt Spray: MIL-STD 810F/ASTM B117

Operating Relative Humidity: Up to 98%

Storage Humidity: 5% to 95% - non-condensing

**Storage Temperature:** -40°C to +80°C

**Enclosure Flammability Rating:** UL 94-HB

Impact resistance: IK 10

Complies with CE and RoHS standards **Product Safety &** 

**Environmental:** 



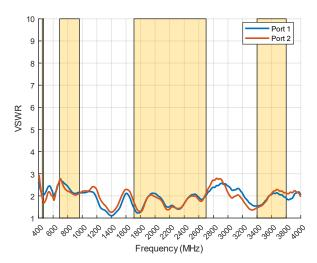






#### **Antenna Performance Plots**

#### VSWR: Cellular Antenna



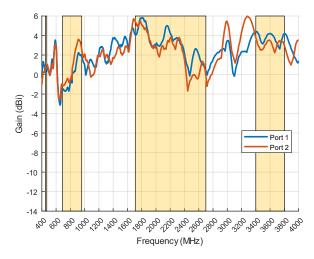
## Voltage Standing Wave Ratio (VSWR)\*

VSWR is a measure of how efficiently radio-frequency power is transmitted from a power source, through a transmission line, into a load. In an ideal system, 100% of the energy is transmitted which corresponds to a VSWR of 1:1.

The MIMO-3-12 delivers superior performance across all bands with a VSWR of  $\leq$  2.5:1 across 90% of the bands

\*Measured with 2m low loss cable, 650 x 650 mm ground plane, and unused ports terminated with 50  $\!\Omega$  load.

#### Gain: Cellular Antenna

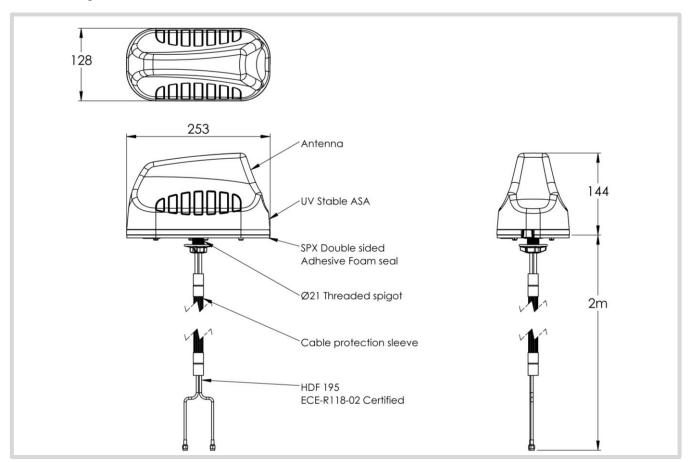


#### Gain in dBi

5.8 dBi is the peak gain across all bands from 410 -3800 MHz

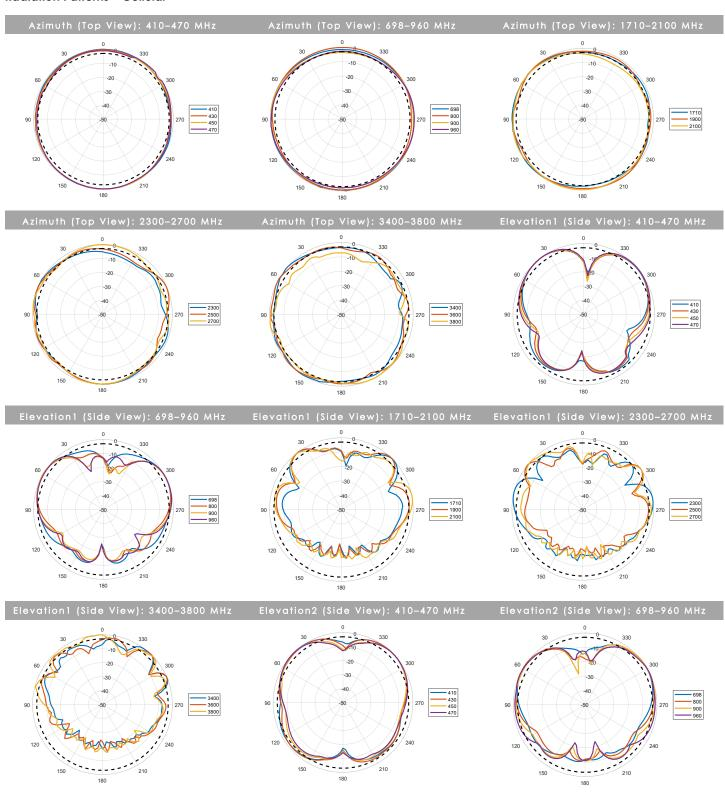
Gain @ 410-470 MHz:	1 dBi
Gain @ 698-960 MHz:	3.5 dBi
Gain @ 1710-2700 MHz:	5.8 dBi
Gain @ 3400-3800 MHz:	4 dBi

#### **Technical Drawings**



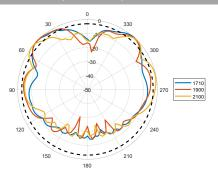


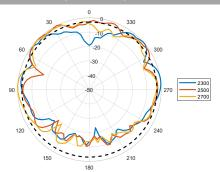
#### Radiation Patterns – Cellular

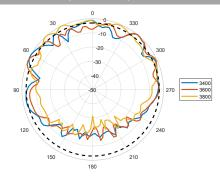




Elevation2 (Side View): 1710–2100 MHz Elevation2 (Side View): 2300–2700 MHz Elevation2 (Side View): 3400-3800 MH

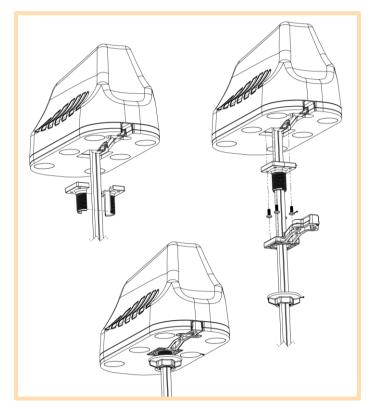






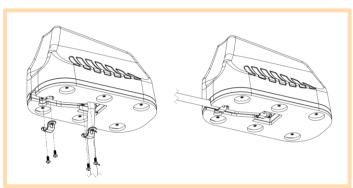


## **Mounting Options**



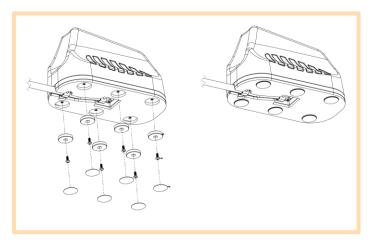
## **Standard Spigot Mount**

Threaded Spigot Mounting



### **Surface Mount**

Adhesive Surface Mounting



## **Magnetic Mount**

Optional Magnetic Base Kit



#### **Additional Accessories**



A-MBK-0001-V1.0

Magnetic Base Kit



Various Cable Extensions Available

## **Contact Poynting**

Poynting Antennas (Pty) Ltd - Head Office Unit 4, N1 Industrial Park Landmarks Avenue, Samrand, 0157 South Africa

**Phone:** +27 (0) 12 657 0050 **E-mail:** sales@poynting.co.za

## **Poynting Europe**

Regus Business Center Neue Messe Riem Kronstadter Straße 4 81677 München Germany

**Phone:** +49 89 208026538

**E-mail:** sales-europe@poynting.tech