# PUCK-3



ANTENNAS | PUCK-3 SERIES

# 3-IN-1 TRANSPORTATION & IOT/M2M ANTENNA

698 - 3800 MHz; LTE (SISO), 6 dBi; Wi-Fi (SISO), 7.5 dBi; GPS/GLONASS, 21 dBi





2.4 - 2.5 GHz

5.0 - 6.0 GHz





Omni-

Directional



Machine to

Machine



4G LTF



5G Ready



loT

















698 - 960 MHz... LTF: 6 dBi 1710 - 2700 MHz: Wi-Fi: 7.5 dBi: 3200 - 3800 MHz GPS: 21 dBi





Protection

IP 68

-40°C to +80°C Fire Resistant CBRS Band

2G/3G/4G/LTE antenna (5G Ready)

- LTE (SISO), Wi-Fi (SISO) & GPS / GLONASS

3-in-1 LTE high performance multi frequency

- Wideband covers wide frequency band, incl. 3.5 GHz CBRS band
- Ground plane independent
- Robust, vandal resistant and waterproof (IP 68)
- Ideal for transportation, marine and IoT/M2M use
- Ultra-versatile mounting options for easy installation

## **Product Overview**

Poynting's new PUCK range offers a small profile antenna for use in the IoT/M2M, Smart Meter, Smart Utilities, Transportation, Marine and the Agricultural/Farming markets. The PUCK-3 consists of a 3-in-1 antenna system within a single housing, featuring SISO LTE, SISO Wi-Fi and GPS/GLONASS. The Cellular antenna (for 2G/3G/4G) covers the 698MHz to 3800MHz band, this includes the most popular international LTE bands. The antenna provides a dual-band Wi-Fi antenna offering concurrent 2.4GHz and 5GHz bands, capable of 802.11n and 802.11ac/ax. The third antenna is a high-performance active GPS/GLONASS system operating at temperatures as low as -40°C. The PUCK exceeds the performance of many competitors due to the attention to design of this high-performance antenna. The radiation patterns of all radiating elements provide an excellent balance between omnidirectionality, pattern diversity and good radiation abilities at the desired elevation, which is often overlooked in such a small size antenna. Despite its small size, this antenna provides excellent performance especially at the higher frequency bands, where performance is critical for LTE throughput and connection stability.

## **Features**

- Small & Low-Profile (100mm x h 36mm)
- Careful mechanical design provides ruggedness, corrosion, water, dust resistance (IP68)
- Fire Resistant
- **UV Stable Enclosure**
- Ground plane independent performs consistently with and without a ground plane
- 5G Ready; includes 3.2GHz to 3.8GHz CBRS Band
- Easy installation; multi implementation options (as standard)
  - Spigot Mount
  - Magnetic Mount
  - Adhesive Tape Mount
  - **Bracket Mount**

## **Application Areas**

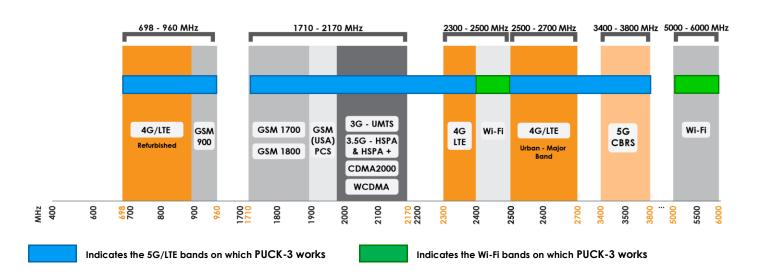
- Smart Utilities: Smart Power, Gas & Water Metering
- Smart Buildings: Climate control, access control, security, irrigation
- Digital Signage
- Warehouses & Logistic systems
- Industrial factory automation, robotic machinery and other M2M systems
- Transport (Busses, Utility & Public Safety)
- Mining Vehicles & Machinery communications, telemetry and automation (M2M & IoT)
- Agricultural machinery
- Marine: small boats, yachts near to coastlines or inner waters.





# Frequency Bands – Cellular & Wi-Fi

The PUCK-3 is suitable for the following Cellular frequency bands | 698-960 MHz | 1710-3800 MHz | and the following Wi-Fi frequency bands | 2400-2500 MHz | 5000-6000 MHz |



#### **Antenna Overview**

	(LIE	Wi Fi	GPS
Ports	1	2	3
SISO / MIMO	SISO	SISO	N/A
Frequency Bands	698 MHz - 3800 MHz	2.4-2.5 & 5-6 GHz,	1575.42 MHz/1600 MHz
Peak Gain	6 dBi	7.5 dBi	21 dBi
Coax Cable Type	RTK-031	RTK-031	RTK-031
Coax Cable Length	2m	2m	2m
Connector Type	SMA Male	SMA Male (RP-SMA Adapter included)	SMA Male

<sup>\*</sup>The coax cable & connector are factory mounted to the antenna  $\,$ 



**Electrical Specifications - Cellular** 

698-960 MHz Frequency bands:

1710-2700 MHz 3200-3800 MHz

-1dBi @ 698-960 MHz Gain (max): 6dBi @ 1710-2700 MHz

6dBi @ 3200-3800 MHz

VSWR: ≤2.5:1 over 85% of the band

Feed power handling: 10 W

50 Ohm (nominal) Input impedance:

Polarisation: Linear Vertical 0.56 dB/m @ 900 MHz

> 0.72 dB/m @ 1800 MHz 1.2 dB/m @ 3000 MHz

DC Short: Yes

Wi-Fi Electrical Specifications

Coax cable loss:

2400-2500 MHz Frequency: 5000-6000 MHz

Gain (Max): 7.5 dBi

VSWR: ≤2:1

Feed power handling: 10 W

Nominal input impedance: 50 Ohm (nominal)

Polarisation: Linear Vertical

0.88 dB/m @ 2400 MHz Coax cable loss: 1.65 dB/m @ 5800 MHz

Path to Ground: Yes

**GPS/Glonass Antenna Electrical Specifications** 

Frequency Range (GPS): 1575.42MHz/1600MHz

Gain (Max): 21+/-2dBi

VSWR: ≤1.5:1

DC Voltage: 2.7-3.3 V

DC Current: 5-15mA

Noise Figure: ≤1.5 dB

**Nominal Impedance:** 50 Ω

Polarisation: RHCP

12dB Min f0+50MHz. Filter Out Band Attenuation: 16dBi Min f0-50MHz

2.7 - 3.3V Voltage:

Max. Power-W: 50

0.65 dB/m @ 1500 MHz Coax cable loss:

**Product Box Contents** 

Antenna: A-PUCK-0003-V1-01

Mounting bracket: Ø20 Threaded Spigots (Up to 60mm clamping thickness), Adhesive Surface

Mounting & Magnetic Mount

Adapters: 1x RPSMA(m) To SMA (f)

**Ordering Information** 

Commercial name: PUCK-3

Order product code: A-PUCK-0003-V1-01

EAN number: 6009880915286

**Mechanical Specifications** 

**Product dimensions** Ø99.3 mm x 36 mm

Packaged dimensions: 150 mm x 150mm x 120mm

Weight: 0.426ka

Packaged weight: 0.557kg

Radome material: PC+ABS (Halogen free)

Radome colour: Black

**Mounting Type:** Ø20 Threaded Spigot, Pole, Wall, Surface and

Magnetic mount

**Environmental Specifications, Certification & Approvals** 

Wind Survival: <220 km/h

-40°C to +80°C **Temperature Range** 

(Operating):

**Environmental Conditions:** Outdoor/Indoor

Water ingress protection IP 68 – 30 minutes up to 1.5m

ratio/standard:

MIL-STD 810F/ASTM B117 Salt Spray:

**Operating Relative Humidity:** Up to 98%

**Storage Humidity:** 5% to 95% - non-condensina

**Storage Temperature:** -40°C to +80°C

**Enclosure Flammability** UL 94-HB

Rating:

Impact resistance: IK 10

**Product Safety &** Complies with CE and RoHS standards

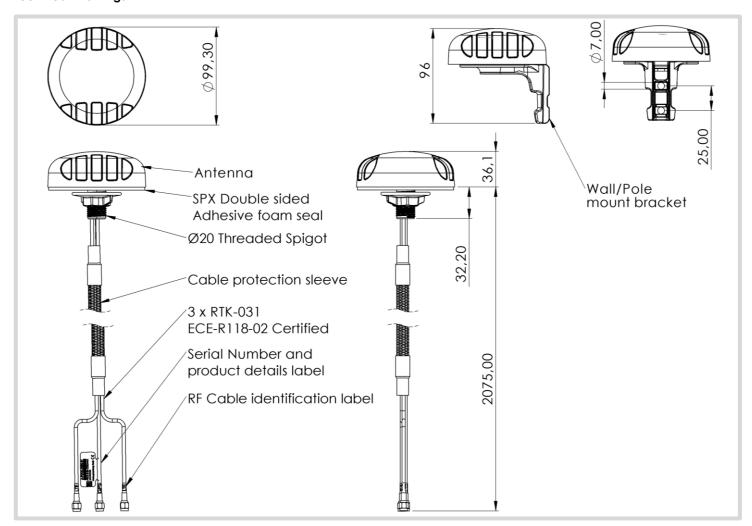
**Environmental:** 







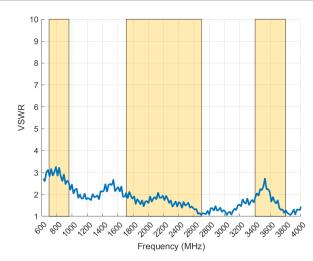
## **Technical Drawings**





#### **Antenna Performance Plots**

#### VSWR: Cellular Antenna



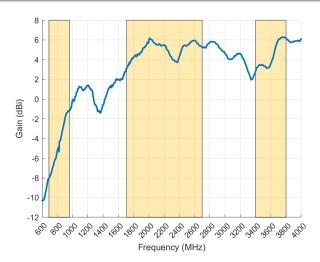
#### Voltage Standing Wave Ratio (VSWR)\*

VSWR is a measure of how efficiently radio-frequency power is transmitted from a power source, through a transmission line, into a load. In an ideal system, 100% of the energy is transmitted which corresponds to a VSWR of 1:1.

The PUCK-3 delivers superior performance across all bands with a VSWR of  $\leq$ 2.5:1 over 85% of the band

\*Measured with 2m low loss cable

## Gain: Cellular Antenna



#### Gain in dBi

6 dBi is the peak gain across all bands from 698-960, 1710-2700 & 3400-3800 MHz

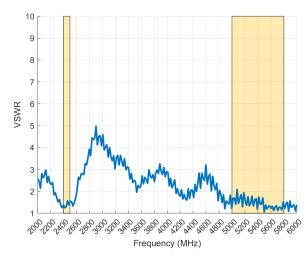
Peak Gain @ different bands:

Peak Gain @ different bands:

Peak Gain @ different bands:

1 dBi @698-960MHz
6 dBi @ 1710-2700MHz
6 dBi @3400-3800MHz

#### VSWR: Wi-Fi Antenna



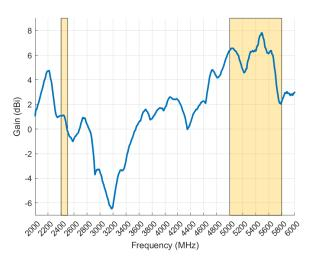
#### Voltage Standing Wave Ratio (VSWR)\*

VSWR is a measure of how efficiently radio-frequency power is transmitted from a power source, through a transmission line, into a load. In an ideal system, 100% of the energy is transmitted which corresponds to a VSWR of 1:1.

The PUCK-3 delivers superior performance across all bands with a VSWR of  $\leq$ 2:1

\*Measured with 2m low loss cable

#### Gain: Wi-Fi Antenna



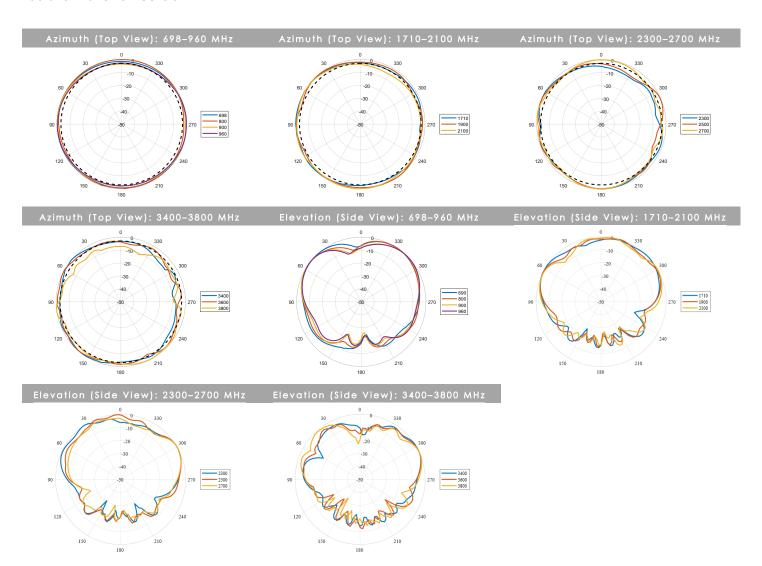
#### Gain in dBi

7.5 dBi is the peak gain across all bands from 2400-2500 & 5000 – 5800 MHz

Peak Gain @ different bands: 1.2 dBi @2400-2500MHz Peak Gain @ different bands: 7.5 dBi @ 5000-5800MHz



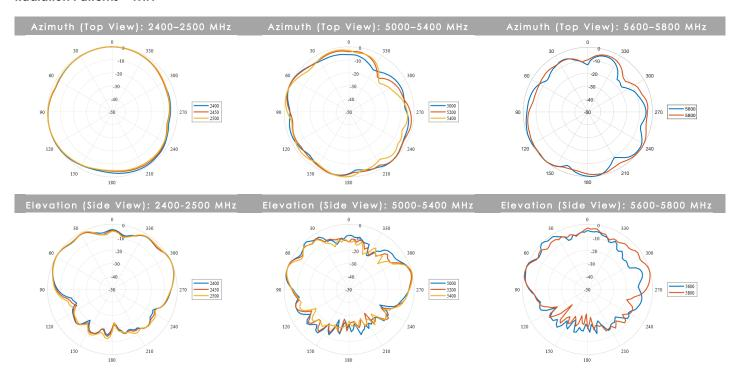
## Radiation Patterns – Cellular



6

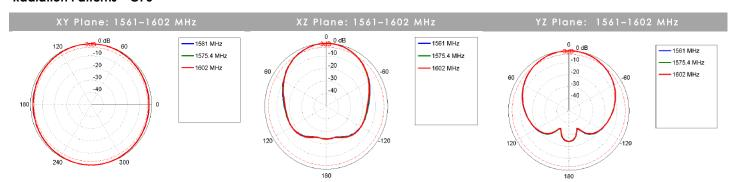


## Radiation Patterns – WIFI





## Radiation Patterns – GPS





#### **Mounting Options**

# Many Mounting Possibilities – included as standard

Poynting's new PUCK antenna range provides easy installation with the multiple mounting options. This includes as standard:

- Spigot Mount two different lengths included (40mm & 80mm)
- Vertical Pole mount (inner & outer mounting for smaller and larger poles)
- Horizontal Pole Mount (e.g. marine rails)
- Magnetic Mount
- Surface Mount (Double Sided Tape)
- Wall Mount



#### **Spigot Mount**

Removable 40mm & 80mm threaded spigot (included)



#### **Vertical Pole Mount**

Pole/Wall Mounting bracket (included)



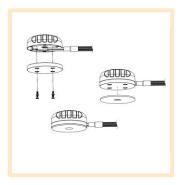
## **Magnetic Mount**

Magnetic Base (included)
For temporary and low
mobility installations.



#### **Horizontal Pole Mount**

Pole/Wall Mounting bracket (included)



## **Surface Mount**

Adhesive Surface Mounting (included) or can also be directly secured with longer M4 bolts (not included) to the female threaded inserts located in the antenna base



## **Wall Mount**

Pole/Wall Mounting bracket (included)



## **Additional Accessories**

See accessories technical specifications on <a href="https://www.poynting.tech">www.poynting.tech</a>

# **Contact Poynting**

Poynting Antennas (Pty) Ltd - Head Office Unit 4, N1 Industrial Park Landmarks Avenue, Samrand, 0157 South Africa

**Phone:** +27 (0) 12 657 0050 **E-mail:** sales@poynting.co.za

## **Poynting Europe**

Regus Business Center Neue Messe Riem Kronstadter Straße 4 81677 München Germany

**Phone:** +49 89 208026538

**E-mail:** sales-europe@poynting.tech