SSA3000X Series Spectrum Analyzer





SSA3032X SSA3021X

General Description

Siglent's SSA3000X series of spectrum analyzers have a frequency range of 9 kHz to 2.1 GHz / 3.2 GHz. With their light weight, small size, and friendly user interface, the SSA3000s offer a bright easy to read display, powerful and reliable automatic measurements, and plenty of powerful features. Applications include broadcast monitoring/evaluation, site surveying, EMI pre-compliance, research and development, education, production, and maintenance.

Features and Benefits

- All-Digital IF Technology
- Frequency Range from 9 kHz up to 3.2 GHz
- -161 dBm/Hz Displayed Average Noise Level (Typ.)
- -98 dBc/Hz @10 kHz Offset Phase Noise (1 GHz, Typ.)
- Total Amplitude Accuracy < 0.7 dB
 </p>

- Up to 3.2 GHz Tracking Generator Kit (Opt.)
- Reflection Measurement Kit (Opt.)
- Advanced Measurement Kit (Opt.)
- **№** 10.1 Inch WVGA (1024x600) Display



Model and Main index

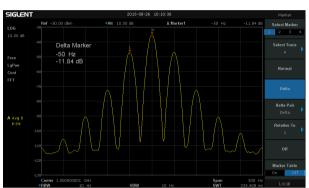
Model	SSA3032X	SSA3021X
Frequency Range	9 kHz~3.2 GHz	9 kHz~2.1 GHz
Resolution Bandwidth	10 Hz~1 MHz, in 1-3-10 sequence	10 Hz~1 MHz, in 1-3-10 sequence
Displayed Average Noise Level	-161 dBm/Hz, Normalize to 1 Hz (typ.)	-161 dBm/Hz, Normalize to 1 Hz (typ.)
Phase Noise	< -98 dBc/Hz@1 GHz, 10 kHz offset	< -98 dBc/Hz@1 GHz, 10 kHz offset
Amplitude Precision	< 0.7 dB	< 0.7 dB

Design features

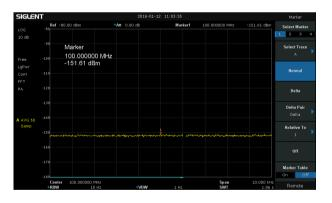
Easy to operate, Support four independent traces and cursors



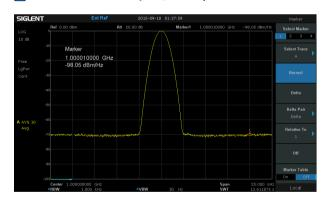
■ 10 Hz Minimum Resolution Bandwidth (RBW)



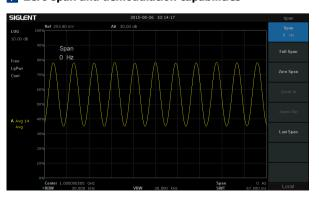
-151 dBm Displayed Average Noise Level (RBW=10 Hz)



Phase noise -98 dBc/Hz@ 1 GHz, offset 10 kHz



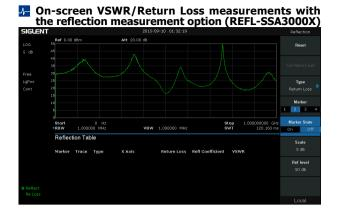
Zero span and demodulation capabilities

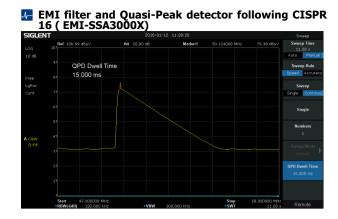


Advanced measurement kit (AMK-SSA3000X) includes on-screen ACPR measurements



Design features





Specifications

Specifications are valid under the following conditions: The instrument is within the calibration period, has been stored between 0 and 50°C for at least 2 hours prior to use, and has been powered on and warmed up for at least 40 minutes. The specifications include the measurement uncertainty, unless otherwise noted.

Specifications: All products are guaranteed to meet published specifications when operating temperatures from 5 to 45°C, unless otherwise noted.

Typical: Performance deemed typical implies that 80 percent of the measurement results will meet the typical published performance with a 95th percentile confidence level at room temperature (approximately 25°C). Typical performance is not warranted and does not include measurement uncertainty.

Nominal: The expected performance or design attribute

Frequency Characteristic			
	SSA3032X	SSA3021X	
Frequency			
Frequency range	9 kHz-3.2 GHz	9 kHz-2.1 GHz	
Frequency resolution	1 Hz	1 Hz	
Frequency Span			
Range	0 Hz, 100 Hz to 3.2 GHz	0 Hz, 100 Hz to 2.1 GHz	
Accuracy	± Span / (number of sweep points - 1)		
Internal Reference Source	e		
Reference frequency	10.000000 MHz		
frequency reference accuracy	± [(time since last adjustment × frequency aging rate) + temperature stability + calibration accuracy]		
Initial calibration accuracy	<1 ppm		
Temperature stability	<1 ppm/year, 0 $^{\circ}$ $^{\circ}$ $^{\circ}$ $^{\circ}$		
Frequency aging rate	<0.5 ppm/first year, 3.0 ppm/20 years		
Marker			
Marker resolution	Span / (number of sweep points - 1)		
Marker uncertainty	\pm [frequency indication \times frequency reference uncertainty + 1% \times span + 10% \times resolution bandwidth + marker resolution]		
Frequency counter resolution	1 Hz		
Frequency counter uncertainty	± [frequency indication × frequency reference accuracy + counter resolution]		
Bandwidths			
Resolution bandwidth (-3dB)	10 Hz~1 MHz, in 1-3-10 sequence		
Resolution filter shape factor	< 4.8:1 (60 dB:3 dB), Gaussian-like		
RBW uncertainty	<5%		
Video bandwidth (-3dB)	1 Hz ~3 MHz, in 1-3-10 sequence		
VBW uncertainty	<5%		

Amplitude Characterist	ic			
	ic			
Amplitude and Level				
Measurement range	DANL to +10 dBm, 100 kHz~1 MHz, pread DANL to +20 dBm, 1 MHz~3.2 GHz, pread			
Reference level	-100 dBm to +30 dBm, 1 dB steps			
Preamplifier	20 dB (nom.), 9 kHz~3.2 GHz			
Input attenuation	0~51 dB, 1 dB steps			
Maximum input DC voltage	+/- 50 V _{DC}			
Maximum average RF power	30 dBm, 3 minutes, fc≥10 MHz, attenuation	on >20 dBm, preamp	off	
Maximum damage level	33 dBm, fc≥10 MHz, attenuation >20 dBr	n, preamp off		
Displayed Average Noise I	evel (DANL)			
	20 $^{\circ}$ ~30 $^{\circ}$,attenuation = 0 dB, sample	detector, trace avera	nge >50	
		RBW=10 Hz		Normalization to 1 Hz
	9 kHz~100 kHz	-100 dBm (nom.)		-110 dBm (nom.)
	100 kHz ~1 MHz	-97 dBm, -101 dBm	(typ.)	-107 dBm,-111 dBm (typ.)
Preamp off	1 MHz~10 MHz	-122 dBm, -126 dBi	m (typ.)	-132 dBm,-136 dBm (typ.)
	10 MHz~200 MHz	-127 dBm,-131 dBn	n (typ.)	-137 dBm,-141 dBm (typ.)
	200 MHz~2.1 GHz	-125 dBm, -129 dBi	m (typ.)	-135 dBm,-139 dBm (typ.)
	2.1 GHz~3.2 GHz	-116 dBm, -122 dBi	m (typ.)	-126 dBm,-132 dBm (typ.)
	9 kHz~100 kHz	-107 dBm (nom.)		-117 dBm (nom.)
	100 kHz ~1 MHz	-122 dBm, -127 dBi	m (typ.)	-132 dBm,-137 dBm (typ.)
Droama on	1 MHz~10 MHz	-138 dBm, -144 dBi	m (typ.)	-148 dBm,-154 dBm (typ.)
Preamp on	10 MHz~200 MHz	-146 dBm, -151 dBi	m (typ.)	-156 dBm,-161 dBm (typ.)
	200 MHz~2.1 GHz	-145 dBm, -148 dBi	m (typ.)	-155 dBm,-158 dBm (typ.)
	2.1 GHz~3.2 GHz	-135 dBm, -139 dBi	m (typ.)	-145 dBm,-149 dBm (typ.)
Phase Noise				
	20 °C ~30 °C ,fc=1 GHz			
Phase noise	<-95 dBc/Hz @10 kHz offset, <-98 dBc/Hz (typ.) <-96 dBc/Hz @100 kHz offset, <-97 dBc/Hz (typ.) <-115 dBc/Hz @1 MHz offset, <-117 dBc/Hz (typ.)			
Level Display				
Logarithmic level axis	10 dB to 200 dB			
Linear level axis	0 to reference level			
Units of level axis	dBm, dBmV, dBμV, dBμA, V, W			
Number of display points	751			
Number of traces	4			
Trace detectors	Positive-peak, Negative-peak, Sample, No	rmal, Average (Voltag	ge/RMS/Video) , Ouasi	-peak (with EMI option)
Trace functions	Clear write, Max Hold, Min Hold, View, Bla	, 5 ,	, , , , , , , , , , , , , , , , , , , ,	, and the second
Frequency Response	Sea. Thirty Flat Heldy	, / c. age		
requeries response	20~% to $30~%$, $30%$ to $70%$ relative hum	nidity attenuation = 3	00 dB reference freque	ency 50 MHz
Preamp off	±0.8 dB, ±0.4 dB, (typ.)	naity, accordation – 2	eo ab, reference frequ	chey 30 Filiz
Preamp on	±0.9 dB, ±0.5 dB, (typ.)			
Error and Accuracy				
Resolution bandwidth switching uncertainty	10 kHz RBW Logarithmic resolution ±0.2 dB, liner resolution ±0.01, nominal			
Input attenuation switching uncertainty		·		
	20 $^{\circ}\!$	Hz, VBW = 1 kHz, pea	ak detector, attenuatio	n = 20 dB, 95th percentile reliability
Absolute amplitude accuracy	preamp off		±0.4 dB, input signa	al -20 dBm
	preamp on		±0.5 dB, input signa	
Total amplitude accuracy		-50 dBm~0 dBm, F		1 kHz, peak detector, attenuation = 20 dB,
	± 0.7 dB			
RF input VSWR	input attenuation 10 dB, 1 MHz~3.2 GHz <1.5, nom			

Amplitude Characteristic			
Distortion and Spurious Responses			
Second harmonic distortion	fc≥50 MHz, mixer level -30dBm, attenuation = 0 dB, preamp off, 20 $^{\circ}\!$		
Third-order intercept	fc≥50 MHz, two -20 dBm tones at input mixer spaced by 100 kHz, attenuation = 0 dB, preamp off, 20 $^{\circ}$ C to 30 $^{\circ}$ C +10 dBm		
1dB Gain Compression	fc≥50 MHz, attenuation = 0 dB, preamp off, 20 $^{\circ}$ C to 30 $^{\circ}$ C >-5 dBm,nom.		
Residual response	input terminated = 50 Ω ,attenuation = 0 dB, 20 $^{\circ}$ C to 30 $^{\circ}$ C <-90 dBm,typ.		
Input related spurious	Mixer level = -30 dBm, 20 $^{\circ}$ C to 30 $^{\circ}$ C <-65 dBc		

Sweep and Trigger			
Sweep time	1 ms to 3000 s		
Sweep accuracy	Accuracy, Speed		
Sweep mode	Sweep	FFT	
	RBW=30 Hz~1 MHz	10 Hz~10 kHz	
Sweep rule	Single, Continuous		
Trigger source	Free, Video, External		
External trigger	5 V TTL level, rising edge/falling edge		

Tracking Generator (Option)			
	SSA3032X	SSA3021X	
Frequency range	100 kHz~3.2 GHz	100 kHz~2.1 GHz	
RBW	30 Hz~1 MHz, only mode Sweep		
Output level	-20 dBm~0 dBm		
Output level resolution	1 dB		
Output flatness	+/-3 dB		
Output maximum reverse level	Mean power:30 dBm,DC: ±50 V _{DC}		

EMI Receiver Measure	ement (Option)	
Resolution bandwidth (6 dB)	200 Hz,9 kHz,120 kHz	
Detector	Quasi-peak (following CISPR 16-1-1)	
Dwell time	0 us~10 s	
PC Application Software	EasySpectrum EMI pre-compliance test Software	
Reflection Measurement (Option)		
Function	VSWR, Return loss, Reflct coefficiont	
Advanced Measurement (Option)		
Function	Channel power, Adjacent channel power ratio, Time domain power, Occupied bandwidth, Third-order intercept, Spectrum monitor	

External input and external or	

The state of the s	
Front panel RF input	50 Ω, N-female
Front panel TG output	50 Ω, N-female
10 MHz reference output	10 MHz, >0 dBm, 50 Ω , BNC-female
10 MHz reference input	10 MHz, -5 dBm \sim +10 dBm, 50 Ω , BNC-female
External Trigger input	1 kΩ, 5 V TTL , BNC-female

Communication Interface

LICD LIt	UCD A 2 G .
USB Host	USB-A 2.0 +
USB Device	USB-B 2.0
IAN	IAN (VXI11), 10/100 Base, R1-45

General Specification

_	
Display	TFT LCD, 1024×600(waveform area 751×501), 10.1 inch
Storage	Internal (Flash) 256 MByte, External (USB storage device) 32 GByte
Source	Input voltage range (AC) 100 V~240 V, AC frequency supply 45 Hz~440 Hz, Power consumption 30 W
Temperature	Working temperature 0 $^{\circ}\!$
Humidity	0 $^{\circ}$ C to 30 $^{\circ}$ C , ≤95% Relative humidity; 30 $^{\circ}$ C to 50 $^{\circ}$ C , ≤75% Relative humidity
Dimensions	393 mm×207 mm×116.5 mm (W×H×D)
Weight	Contain tracking generator 4.60 kg (10.1 lb)

Electromagnetic Compatibility and Safety

Ordering Information

Product Description	SSA3000X Spectrum Analyzer	Order Number
Product code	Spectrum Analyzer, 9 kHz~3.2 GHz	SSA3032X
	Spectrum Analyzer, 9 kHz~2.1 GHz	SSA3021X
Standard configurations	A Quick Start, A USB Cable, A CD (Including Quick Start, Data Sheet and Application Software) , A Calibration Certificate $$	QG-SSA3000X
Utility Options	Tracking Generator Kit	TG-SSA3000X
	Advanced Measurement Kit	AMK-SSA3000X
	Utility Kit: N(M)-SMA(M) cable N(M)-N(M) cable N(M)-BNC(F) adaptor(2 pcs) N(M)-SMA(F) adaptor(2 pcs) 10 dB attenuator	UKitSSA3X
	N(M)-SMA(M) cable	N-SMA-6L
	N(M)-N(M) cable	N-N-6L
	N(M)-BNC(M) cable	N-BNC-2L
	Soft carrying bag	BAG-SCC
EMI Options	EMI Measurement Kit: EMI Filter and Quasi Peak Detector, EMI test option in EasySpectrum Software	EMI-SSA3000X
	Near Field Probe: H field probe sets, 30 MHz~3.0 GHz	SRF5030
Reflect Measurement Options	Tracking Generator Kit	TG-SSA3000X
	Reflect Measurement Kit	Refl-SSA3000X
	VSWR Bridge Kit: including Refl-SSA3000X VSWR Bridge(1 MHz~2 GHz) N(M)-N(M) adaptor(2 pcs)	RBSSA3X20



SSA3000X Series Spectrum Analyzer



About SIGLENT

SIGLENT is an international high-tech company, concentrating on R&D, sales,production and services of electronic test & measurement instruments.

SIGLENT first began developing digital oscilloscopes independently in 2002. After more than a decade of continuous development, SIGLENT has extended its product line to include digital oscilloscopes, function/arbitrary waveform generators, digital multimeters, DC power supplies, spectrum analyzers, isolated handheld oscilloscopes and other general purpose test instrumentation. Since its first oscilloscope, the ADS7000 series, was launched in 2005, SIGLENT has become the fastest growing manufacturer of digital oscilloscopes. We firmly believe that today SIGLENT is the best value in electronic test & measurement.

Headquarter:

SIGLENT TECHNOLOGIES CO., LTD.

Add: Bldg No.4 & No.5, Antongda Industrial Zone, 3rd Liuxian Road, Bao'an District,

Shenzhen, 518101, China. Tel: + 86 755 3661 5186 Fax: + 86 755 3359 1582

Email: sales@siglent.com;

Website: http://www.siglent.com/ens/

USA:

SIGLENT Technologies America, Inc 6557 Cochran Rd Solon, Ohio 44139

Tel: 440-398-5800 Toll Free: 877-515-5551 Fax: 440-399-1211 Email: info@siglent.com

Website: www.siglentamerica.com

Europe:

SIGLENT TECHNOLOGIES EUROPE GmbH ADD: Liebigstrasse 2-20, Gebaeude 14,

22113 Hamburg Germany Tel: +49(0)-819-95946 Fax: +49(0)-819-95947 Email: info-eu@siglent.com Website: www.siglenteu.com Follow us on Facebook: SiglentTech