XPOL-2-5G



ANTENNAS | XPOL-2-5G SERIES

X-POLARISED, UNI-DIRECTIONAL LTE ANTENNA

698 MHz - 3800 MHz, 11dBi; 2X2 MIMO





Chemical

Protection



11 dBi

2X2 MIMO



Increase

x Mb/s



Uni-Directional

-40°C to +80°C. Fire Resistant



Machine to

Machine



4G LTE









5G Ready





New advanced metamaterial technology

- Exceptional high gain performance over the main 4G/5G bands
- Wideband 2X2 MIMO 4G/5G antenna
- Backwards compatible 2G/3G/4G/LTE antenna (5G Ready)
- Two cross polarised antennas in one enclosure for optimal LTE performance
- IP65 weather/dust and vandal resistant enclosure.

Product Overview

The XPOL-2-5G is Poynting's third generation "V3" of this very popular Cross Polarised (XPOL), cellular band, 2x2 MIMO antenna. The antenna enclosure effectively looks the same as the second generation "V2" but has been completely redesigned on the inside. We have used advanced metamaterial technology, making use of Artificial Magnetic Conductors (AMC) and new registered/patent pending radiator configuration, which is proving to yield exceptional improvements in bandwidth and gain. Radiation patterns of this antenna are exceptionally well controlled, further adding to the performance of the antenna.

The XPOL-2-5G antenna includes the newer 3400 - 3800 MHz bands, which were not previously covered by our V2 and is suitable for 2G, 3G, 4G & 5G. This antenna performs exceptionally well in the following frequency bands: 698 – 960 MHz, 1700 – 2170 MHz, 2300 – 2700 MHz & 3400 - 3800 MHz. In addition to the new bands, the gain in the 1700 MHz and 2.7 GHz is around 3 dB higher than the "V2" over the same frequency bands! Our "V2" antenna already outperformed most competitors over these bands, so this substantial improvement in gain shows the benefits of the new advanced materials and novel radiator design.

So, if it was a car, we installed an entirely new technology engine producing twice the power under the bonnet - it may look the same, but just wait until you turn the ignition on!

Features

- 2-3dB higher gain over all the bands compared to "V2"
- New 3400 to 3800MHz, 5G band with 11dBi gain
- Consistent broadband performance
- X-Polarised 2X2 MIMO Antenna Wall or pole mountable
- Lightweight & Rugged
- Weatherproof & waterproof (IP65)
- High pattern consistency across bands for 4G/5G carrier aggregation

Application Areas

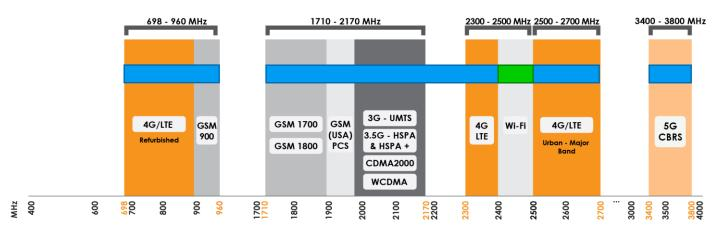
- Outdoor antenna for Fixed Wireless Access (FWA)
- Consumer LTE/5G internet connectivity
- Industrial & Commercial LTE/5G deployments
- Urban and rural household reception enhancement
- Agricultural & Farming LTE/5G data distribution
- Power, Energy & Water telemetry access
- Oil & Gas communication systems
- Municipal & Government systems
- Repeaters & coverage enhancement amplifiers

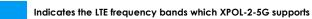


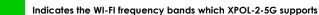


Frequency Bands - Cellular & Wi-Fi

The XPOL-2-5G is suitable for the following Cellular frequency bands | 698-960 MHz | 1710-2700 MHz | 3400-3800 MHz | and the following Wi-Fi frequency bands | 2400-2500 MHz |







Antenna Derivatives

Product Order Code (SKU)	A-XPOL-0002-V3-01	A-XPOL-0002-V3-02	A-XPOL-0002-V3-03
Coax Cable Type	Twin HDF 195	N/A	Twin HDF 195
Coax Cable Length	5m	N/A	10m
Connector Type	SMA (M)	N-Type (F)	SMA (M)
Product Weight	1,55 kg	1.43 kg	1.73 kg
Packaged Weight	1.98 kg	1.86 kg	2.16 kg
EAN	6009880915750	6009710920107	6009710920121



Electrical Specifications - Cellular

Frequency bands: 698-960 MHz 1710-2700 MHz

3400-3800 MHz F

Gain (max) Port 1 & 2: 9 dBi @ 698-960 MHz

10 dBi @ 1710-2700 MHz 11 dBi @ 3400-3800 MHz

VSWR Port 1 & 2: ≤1.5.1

over 95% of the band

Feed power handling: 20 W

Input impedance: 50 Ohm (nominal)

Polarisation: ±45°

Coax cable loss: 0.362 dB/m @ 900 MHz 0.514 dB/m @ 1800 MHz

0.533 dB/m @ 2400 MHz 0.603 dB/m @ 3000 MHz

DC Short: Path to ground

Product Box Contents

Antenna: A-XPOL-0002-V3

Mounting bracket: Z-shaped mounting bracket

Mechanical Specifications

Product dimensions: 290 mm x 265 mm x 155 mm

Packaged dimensions: 375 mm x 270 mm x 100 mm

Radome material: UV Stable ASA

Radome colour:Brilliant White
Pantone P 179-1 C

Mounting Type: Wall and pole mount

Environmental Specifications, Certification & Approvals

Wind Survival: Antenna wind survival: ≤ 250 km/h

Included Z-Bracket wind survival: ≤160km/h

Optional bracket BRKT-030* is required for wind speeds of ≤250 km/h

Temperature Range (Operating): $-40^{\circ}\text{C} +80^{\circ}\text{C}$

Environmental Conditions: Outdoor/Indoor

Water ingress protection ratio/standard:

Salt Spray: MIL-STD 810F/ASTM B117

Operating Relative Humidity: Up to 98%

Storage Humidity: 5% to 95% - non-condensing

Storage Temperature: -40°C to +80°C

Enclosure Flammability

UL 94-HB

Rating:

Impact resistance: IK 08

Product Safety & Complies with CE and RoHS standards Environmental:

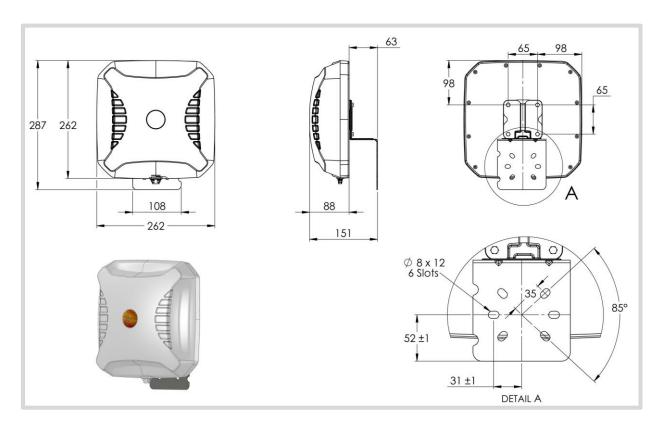




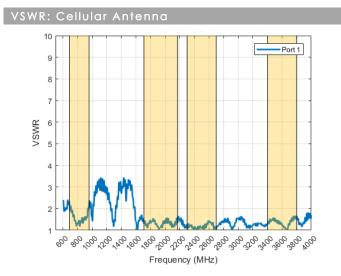
 $^{^{*}}$ BRKT-030 is an optional accessory, which is required for high wind areas of up to 250km/h. The BRKT-030 requires 4 x M6 x 20mm bolts for installation, not included.



Technical Drawings



Antenna Performance Plots



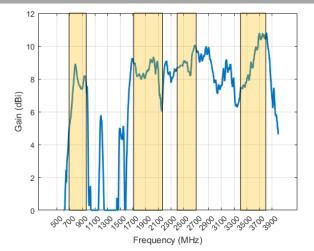
Voltage Standing Wave Ratio (VSWR)*

VSWR is a measure of how efficiently radio-frequency power is transmitted from a power source, through a transmission line, into a load. In an ideal system, 100% of the energy is transmitted which corresponds to a VSWR of 1:1.

The XPOL-2-5G delivers superior performance across all bands with a VSWR of ≤1.5:1 over 95% of the band

*Measured with 5m low loss cable

Gain: Cellular Antenna



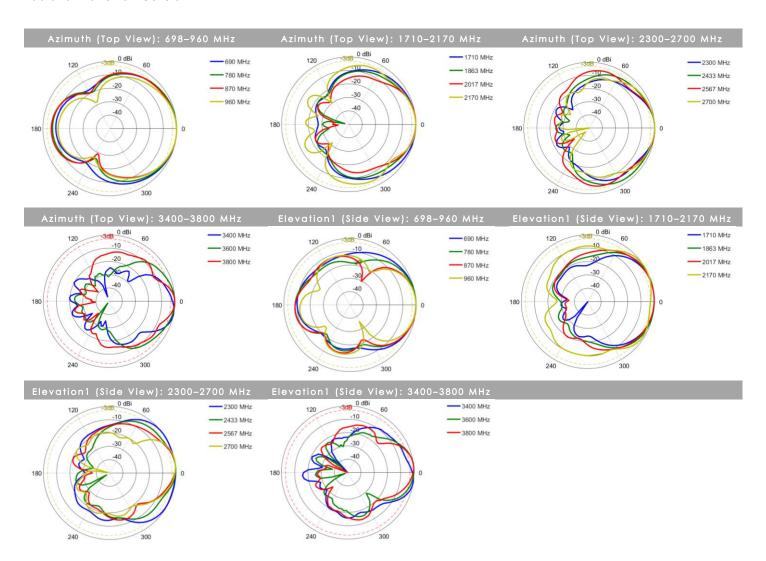
Gain in dBi

11 dBi is the peak gain across all bands from 690-960, 1710-2700 & 3400-3800 MHz

Peak Gain @ different bands: 9 dBi @698-960MHz
Peak Gain @ different bands: 10 dBi @ 1710-2700MHz
Peak Gain @ different bands: 11 dBi @3400-3800MHz

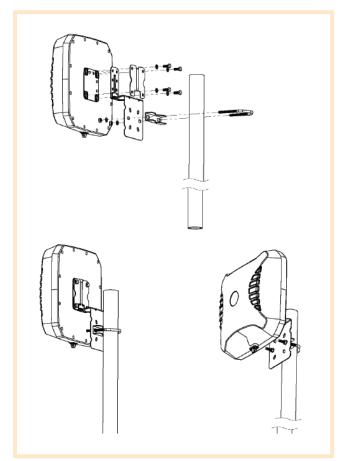


Radiation Patterns – Cellular



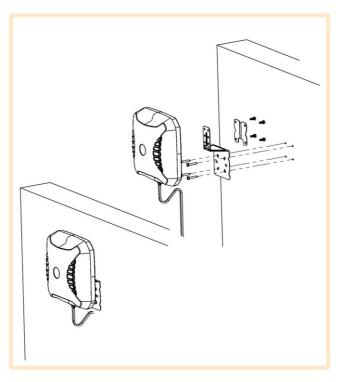


Mounting Options



Pole Mount

Pole/Wall Mounting bracket (included)



Wall Mount

Pole/Wall Mounting bracket (included)



Additional Accessories

Extension Cables: Up to 10m HDF 195 Various connectors available Installation poles and brackets available

See accessories technical specifications on www.poynting.tech

Contact Poynting

Poynting Antennas (Pty) Ltd - Head Office Unit 4, N1 Industrial Park Landmarks Avenue, Samrand, 0157 South Africa

Phone: +27 (0) 12 657 0050 **E-mail:** sales@poynting.co.za

Poynting Europe

Regus Business Center Neue Messe Riem Kronstadter Straße 4 81677 München Germany

Phone: +49 89 208026538

E-mail: sales-europe@poynting.tech