

# FHO5000 series OTDR

Convenient multi-function fiber optic tester Design for tough outdoor environment



# **FEATURES**

Integrated design, smart and rugged

IP65 protection level, outdoor enhanced

7-inch anti-reflection LCD screen

PON online test module (1625nm) is optional

MMF test module (850/1300nm) is optional

Support multi-language display and input

# **APPLICATIONS**

FTTX test with PON networks

CATV network testing

Access network testing

LAN network testing

Metro network testing

Lab and Factory testing

Live fiber troubleshooting



# Ready for all kinds of environment.

FHO5000 series OTDR is specially designed for tough outdoor jobs. IP65 protection level, lightweight, easy operation, low-reflection LCD and more than 12 hours working period make it be perfect in filed testing. Meanwhile, optional PCB board with water-proof coating helps FHO5000 series OTDR get better protection performance.

# What you need is all-in-one!

FHO5000 series OTDR is a highly integrated platform that features with four module slots, with a large 7-inch color screen (with a touchscreen option), a high-capacity Lithium-Ion battery, an optional microscope (through universal serial bus [USB] port), and built-in optical test functions, such as PON test module, visual fault locator (VFL), optional power meter, and laser source, making it qualified in the installation, turn-up, and maintenance of FTTx/Access optical networks.

#### **Multi-mode OTDR**

Besides standard single-mode (1310/1550nm), FHO5000 series OTDR supports multi - mode (850/1300m) test mode for option to analyze the multimode fiber network.

### VFL (visual fault locator)

The VFL, available as an standard module in FHO5000 series OTDR, offers built-in 650nm visual fault location on a FC/UPC connector.

#### **PON ONLINE TEST**

FHO5000 series OTDR uses 1625nm wavelength to scan and analyze the access point, and proceed online testing with optical filter and will not disturb the service.

#### **FLM** (fiber link measurment)

FLM Test (Fiber Link Measurement), also known as "
Optical Eye", uses multiple pulse width acquisitions and
advanced algorithms to quickly characterize the fiber
under test and display the optical events applying
intuitive symbols.

#### PM (power meter)

FHO5000 series OTDR comes with optional built-in power meters that let technicians easily verify the presence of a signal.

#### LS (laser source)

FHO5000 series OTDR comes with optional built-in lasersource though OTDR 1 Port that let technicians easily verify the total loss of the local network with a power meter.

#### FM (fiber microscope)

The optional fiber inspection probe facilitates the Inspect Before the connection. FHO5000 series OTDR offers this capability through a USB port connection, which allows quick and easy inspection of connector end faces for contamination and also enables it capture and store the image.



### Stucture









- Menu selection Button
- Navigation Button
- 3 AVG test Button
- 4 RT test Button
- Test setup Button
- 6 File management Button
- Power Switch
- Charging Port
- USB(A Type) Port
- RJ45 Port
- USB(B Type) Port
- **1** VFL Port

- **@** OTDR1 Port
- OTDR2 Port(Optional)
- PM Port(Optional)
- **16** Battery Compartment
- The Supporting Plate
- Trash Pad
- Safety belt buckle

| Model |            |                      |   |            |                  |
|-------|------------|----------------------|---|------------|------------------|
| 1     | FHO5000-M  | 850/1300nm           | 4 | FHO5000-T  | 1310/1550/1625nm |
| 2     | FHO5000-MD | 850/1300/1310/1550nm | 5 | FHO5000-TC | 1310/1550/1650nm |
| 3     | FHO5000-D  | 1310/1550nm          | 6 | FHO5000-TP | 1310/1490/1550nm |

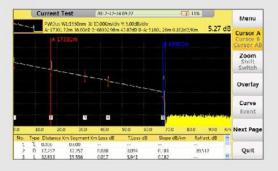


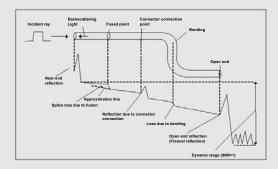
#### **Humanized Test Interface**

FHO5000 series OTDR could display Splice loss, Connector loss, Fiber attenuation, Reflection of points, Link optical return loss and distance to fiber events etc. With test information in a smart way, user could get detailed information immediately.

#### Quick fit in short time

Simplified display style and structured menus help effective in reducing the time of study.



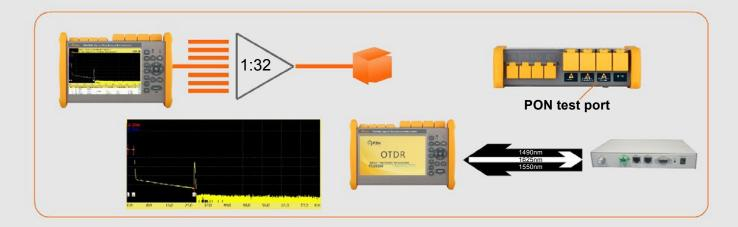


#### **FTTH test within PON networks**

FHO5000 series OTDR's models, like T40F and T43F, are dedicated to the testing of PON network maintenance and troubleshooting without service disruption.

#### Last mile master

FHO5000 series OTDR could easily test through 1\*32 PLC splitter in PON test (Model: FHO5000-T43F).





## **FiberstuctureMicroscope**

Microscope is optional for FHO5000 series OTDR. 400X amplification and variety of accessories ensure perfect terminal condition before test.

#### The essential first step

Taking time to properly inspect connector end faces can prevent a slew of problems down the line, saving you time, money and headaches.



#### Resultstucturetransfer

Check test result on PC or PDA through USB; 4GB large internal memory space could store more than 40,000 groups of result.

#### Link in line

- Download reference traces and settings from database
- Send measurement result via e-mail
- Ask for remote help





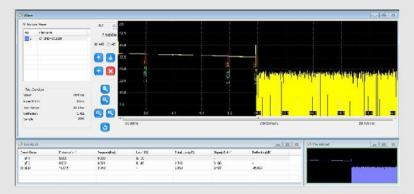
# **Data Manager**

Use Data manager to elaborate and print out result files on upper computer within a few steps.

# **High Compatibility**


#### Support:


- -Windows Vista (32/64 bit system)
- -Windows 7 (32/64 bit system)
- -Windows 8 (32/64 bit system)
- -Microsoft Office Excel 2007
- -Microsoft Office Excel 2010
- -Microsoft Office Excel 2013

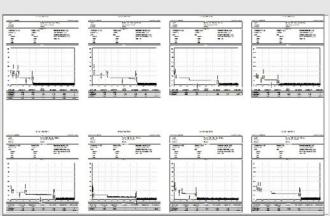


#### Delicate Report

-Simplified display style easy to read, support multi-result printing.









| Specification |  |  |
|---------------|--|--|
| General       |  |  |
| Dimension     | 253×168×73.6mm<br>1.5kg(battery included)  |  |
| Display       | 7 inch TFT-LCD with LED backlight (touch screen function is optional)              |  |
| Interface     | 1×RJ45 port, 3×USB port(USB2.0,Type A USB×2, Type B USB×1)                         |  |
| Power Supply  | 10V(dc), 100V(ac) to 240V(ac), 50~60Hz   |  |
|               | 7.4V(dc)/4.4Ah lithium battery (with air traffic certification)                    |  |
| Battery       | Operating Time: 12 hours□, Telcordia GR-196-CORE                                   |  |
|               | Charging time: <4 hours (power off)  |  |
| Power Saving  | Backlight off: Disable/1 to 99minutes  |  |
| . oner carmy  | Auto shutdown: Disable/1 to 99minutes  |  |
| DataStorage   | Internal memory: 4GB (about 40,000 groups of curves)                               |  |
| Language      | User selectable (English, Simplified Chinese, traditional Chinese, French, Korean, |  |
| Language      | Russian, Spanish and Portuguese -contact us for availability of others)            |  |
| Environmental | Operating temperature and humidity: -10 □~+50 □, ≤95% (non-condensation)           |  |
| Conditions    | Storage temperature and humidity: -20 □ ~+75 □, ≤95% (non-condensation)            |  |
|               | Proof: IP65(IEC 60529)   |  |
|               | Standard: Main unit, power adapter, Lithium battery, FC adapter, USB cord, User    |  |
| Accessories   | guide, CD disk, carrying case  |  |
|               | Optional: SC/ST/LC adapter, Bare fiber adapter                                     |  |
|               |  |  |

| Technical paramete |   |                       |                                 |
|--------------------|---|-----------------------|---------------------------------|
| Type□              | Testing wavelength (MM:±20nm, SM:±10nm) | Dynamic range(dB)□    | Event/Attenuation dead-zone(m)□ |
| FHO5000-M21        | 850/1300                                | 19/21                 | 1.5/8                           |
| FHO5000-MD21       | 850/1300<br>1310/1550                   | 19/21<br>35/33        | 1.5/8<br>1.5/8                  |
| FHO5000-MD22       | 850/1300<br>1310/1550                   | <b>19/21</b><br>40/38 | 1.5/8<br>1.75/11                |
| FHO5000-D26        | 1310/1550                               | 26/24                 | 1.5/8                           |
| FHO5000-D35        | 1310/1550                               | 35/33                 | 1.5/8                           |
| FHO5000-D40        | 1310/1550                               | 40/38                 | 1.75/11                         |
| FHO5000-D43        | 1310/1550                               | 43/41                 | 2/14                            |
| FHO5000-D45        | 1310/1550                               | 45/13                 | 2/14                            |
| FHO5000-T40F       | 1310/1550/1625                          | 40/38/38              | 1.75/11                         |
| FHO5000-T43F       | 1310/1550/1625                          | 43/41/41              | 2/14                            |
| FHO5000-T45F       | FHO5000-T43F                            | 45/43/43              | 2/14                            |
| FHO5000-TC35F      | 1310/1550/1650                          | 35/33/31              | 1.5/8                           |
| FHO5000-TP35       | 1310/1490/1550                          | 35/33/33              | 1.5/8                           |



| Test parameter   |  |  |  |
|--|--|--|--|
| Pulse Width  | Single mode: 3ns, 5ns, 10ns, 20ns, 50ns, 100ns, 200ns, 500ns, 1μs, 2μs, 5μs, 10μs ,20us<br>Multi mode: 3ns, 5ns, 10ns, 20ns, 50ns, 100ns, 200ns, 500ns, 1μs, 2μs   |  |  |
| Distance Range Single mode: 100m, 500m, 2km, 5km, 10km, 20km, 40km, 80km, 120km, 160km, 240km Multi mode: 500m, 2km, 5km, 10km, 20km, 40km |  |  |  |
| Sampling Resolution Minimum 25cm   |  |  |  |
| Sampling Point Maximum 128,000 points  |  |  |  |
| Linearity  | ≤0.05dB/dB   |  |  |
| Scale Indication   | X axis: 4m~70m/div, Y axis: Minimum 0.09dB/div   |  |  |
| Distance Resolution  | 0.01m  |  |  |
| Distance Accuracy  | ±(1m+measuring distance×3×10 <sup>-5</sup> +sampling resolution ) ( excluding IOR uncertainty)   |  |  |
| Reflectance Accuracy   | Single mode: ±2dB, multi mode: ±4dB  |  |  |
| IOR Setting  | 1.4000~1.7000, 0.0001 step   |  |  |
| Units  | km, miles, feet  |  |  |
| OTDR Trace Format  | Telcordia universal, SOR, issue 2(SR-4731) OTDR:  User selectable automatic or manual set-up   |  |  |
| Testing Modes  | Visual fault locator: Visible red light for fiber identification and troubleshooting Light source: Stabilized Light Source (CW, 270Hz, 1kHz, 2kHz output) Field microscope probe   |  |  |
| Fiber Event Analysis   | Auto or manual operation, displayed in table format User defined PASS/FAIL thresholds: -Reflective and non-reflective events: 0.01 to 1.99dB (0.01dB steps) -Reflective: 0.01 to 32dB (0.01dB steps) -Fiber end/break: 3 to 20dB (1dB steps) |  |  |
| Other Functions  | Real time sweep: 1Hz  Averaging modes: Timed (1 to 3600 sec.)  Live Fiber detect: Verifies presence communication light in optical fiber Trace overlay and comparison  |  |  |

| VFL Module (Visual Fault | Locator, as standard function) |
|--------------------------|--------------------------------|
| Wavelength(±20nm)        | 650nm                          |
| Power                    | 10mW,CLASSIII B                |
| Range                    | 12km                           |
| Connector                | FC/UPC                         |
| Launching Mode           | CW/2Hz                         |



| PM Module (Power Meter, as optional function) |   |  |
|---|---|--|
| Wavelength Range                              | 800~1700nm  |  |
| Calibrated Wavelength(±10nm)                  | 850/1300/1310/1490/1550/1625/1650nm                       |  |
| Test Range                                    | TypeA: -65~+5dBm (standard); TypeB: -40~+23dBm (optional) |  |
| Resolution                                    | 0.01dB  |  |
| Accuracy                                      | ±0.35dB±1nW   |  |
| Modulation identification                     | 270/1k/2k Hz,P <sub>input</sub> ⊵-40dBm                   |  |
| Connector                                     |   |  |

| LS Module (Laser Source, as optional function) |                       |  |
|--|-----------------------|--|
| Working wavelength(±10nm)                      | 1310/1550/1625nm□     |  |
| Output power                                   | Adjustable -25 ~ 0dBm |  |
| Accuracy                                       | ±0.5dB                |  |
| Connector                                      | FC/UPC                |  |
|  |                       |  |

| FM Module (Fiber Microscope, as optional function) |  |  |
|--|--|--|
| Magnification                                      | 400X   |  |
| Resolution   | 1.0µm  |  |
| View of Field                                      | 0.40×0.31mm  |  |
| Storage/working Condition                          | -18□~35□   |  |
| Dimension  | 235×95×30mm  |  |
| Sensor   | 1/3 inch 2 million of pixel                        |  |
| Weight   | 150g   |  |
| USB  | 1.1/2.0  |  |
|  | Standard: SC-PC-F (For SC/PC adapter)              |  |
| Adapter□   | FC-PC-F (For FC/PC adapter)                        |  |
| Auaptei 🗆  | LC-PC-F (For LC/PC adapter)                        |  |
|  | 2.5PC-M (For 2.5mm connector, SC/PC, FC/PC, ST/PC) |  |

#### FLM (Fiber Link Measurment, as optional function

FLM Test (Fiber Link Measurement), also known as "Optical Eye", uses multiple pulse width acquisitions and advanced algorithms to quickly characterize the fiber under test and display the optical events applying intuitive symbols.



# **Ordering Information**

