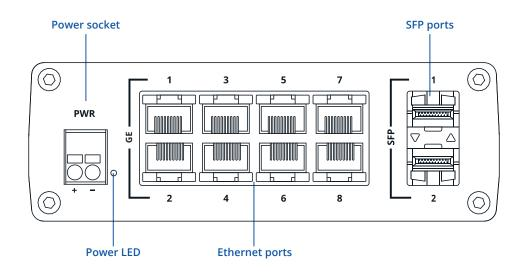




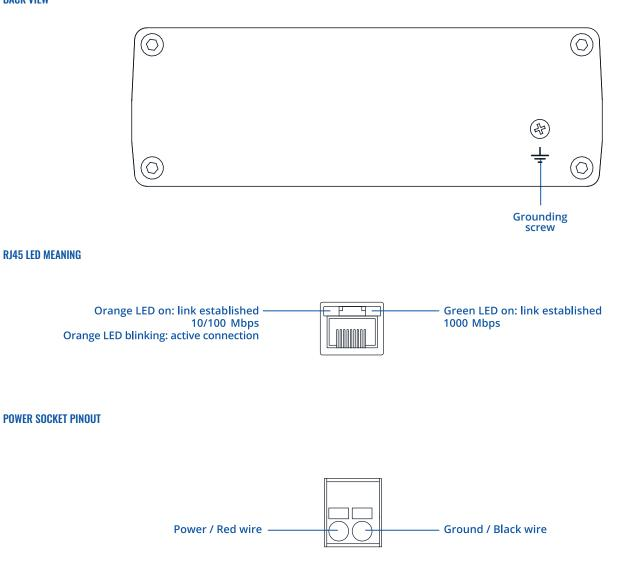


HARDWARE

FRONT VIEW



BACK VIEW





FEATURES

INTERFACES

Ethernet

8 x RJ45 ports, 10/100/1000 Mbps, compliance with IEEE 802.3, IEEE 802.3u, 802.3az standards, supports auto MDI/MDIX crossover 2 x SFP ports

PERFORMANCE SPECIFICATIONS

Bandwidth (Non-blocking)	20 Gbps
Packet buffer	128 KB
MAC address table size	2K entries
Jumbo frame support	9216 bytes

POWER

Connector	2 pin industrial DC power socket	
Input voltage range	7-57 VDC	
Power consumption (idle/max no PoE/max)	1,03 W / 3.71 W	

PHYSICAL INTERFACES (PORTS, LEDS)

Ethernet	8 x RJ45 ports, 10/100/1000 Mbps	
Fiber	2 x SFP ports	
Status LED's	1 x Power LED, 16 x LAN status LED's 2 x SFP status LED's	
Power	1 x 2 pin industrial DC power socket	
Ground	1 x Grounding screw	

PHYSICAL SPECIFICATION

Casing material	Full aluminum housing
Dimensions (W x H x D)	132 x 44.2 x 95.1 mm
Weight	456 g
Mounting	DIN rail or wall mounting (additional kit needed), flat surface placement

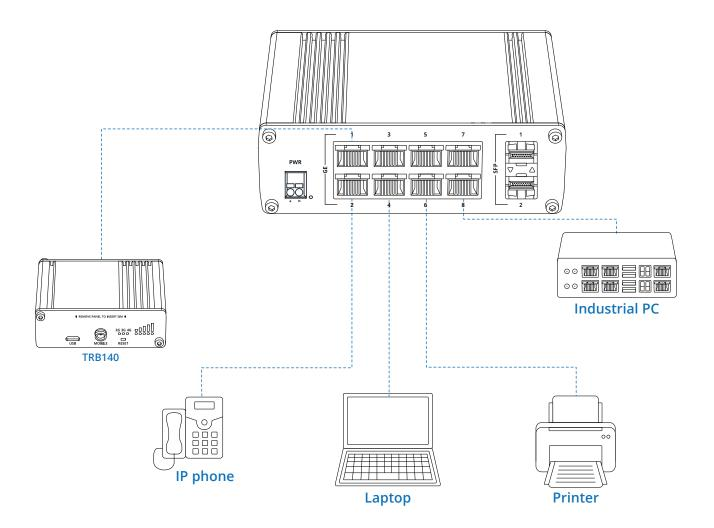
OPERATING ENVIRONMENT

Operating temperature	-40 °C to +75 °C	
Operating humidity	10 % to 90 % non condensing	
Ingress Protection Rating	IP30	



HARDWARE INSTALLATION

- 1. Connect your main internet router/modem to TSW210.
- 2. Connect end devices to TSW210 1 to 8 port.
- 3. Connect 2 pin power plug to TSW210 to power up switch.



TECHNICAL INFORMATION

Technical specifications	
Input voltage range* 7 – 57 VDC	
Max Ethernet cable length	100 m
Bundled accessories specifications*	
No accessories	

** Order code dependent.



WHAT'S IN THE BOX?

STANDARD PACKAGE CONTAINS*

- TSW210
- QSG (Quick Start Guide)
- Packaging box





* For all standard order codes standard package contents are the same, execpt for PSU.



STANDARD ORDER CODES

F	PRODUCT CODE	HS CODE	HTS CODE	PACKAGE CONTAINS

TSW210 000000 851762 For more information on all available packaging options - please contact us directly. 8517.62.00

Standard package



MOUNTING OPTIONS

DIN RAIL KIT

Parameter	Value	
Mounting standard	35mm DIN Rail	
Material	Low carbon steel	
Weight	57g	
Screws included	Philips Pan Head screw #6-32×3/16, 2pcs	
Dimensions	82 mm x 46 mm x 20 mm	
RoHS Compliant	V	

DIN RAIL KIT

- DIN Rail adapter
- Philips Pan Head screw #6-32×3/16, 2pcs for RUT2xx/RUT9xx



ORDER CODE	HS CODE	HTS CODE
PR5MEC00	73269098	7326.90.98

For more information on all available packaging options - please contact us directly.

COMPACT DIN RAIL KIT

Parameter	Value
Mounting standard	35mm DIN Rail
Material	ABS + PC plastic
Weight	6.5 g
Screws included	Philips Pan Head screw #6-32×3/16, 2pcs
Dimensions	70 mm x 25 mm x 14,5 mm
RoHS Compliant	V

DIN RAIL KIT

- Compact plastic DIN Rail adapter (70x25x14,5mm)
- Philips Pan Head screw #6-32×3/16, 2pcs



ORDER CODE	HS CODE	HTS CODE
PR5MEC11	73269098	7326.90.98

For more information on all available packaging options - please contact us directly.

SURFACE MOUNTING KIT

Parameter	Value
Mounting standard	Flat surface mount
Material	ABS + PC plastic
Weight	2x5 g
Screws included	Philips Pan Head screw #6-32×3/16, 2pcs
Dimensions	25 mm x 48 mm x 7.5 mm
RoHS Compliant	V



DIN RAIL KIT

- Surface mounting kit
- Philips Pan Head screw #6-32×3/16, 2pcs

ORDER CODE	HS CODE	HTS CODE
PR5MEC12	73269098	7326.90.98

For more information on all available packaging options - please contact us directly.