

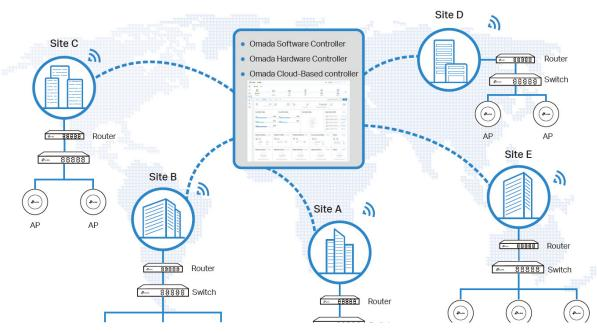


Omada Solution



Software Defined Networking (SDN) with Cloud Access

Omada Software Defined Networking (SDN) platform integrates network devices, including access points, switches and gateways, providing 100% centralized cloud management. Omada creates a highly scalable network—all controlled from a single interface. Seamless wireless and wired connections are provided, ideal for use in hospitality, education, retail, offices, and more.

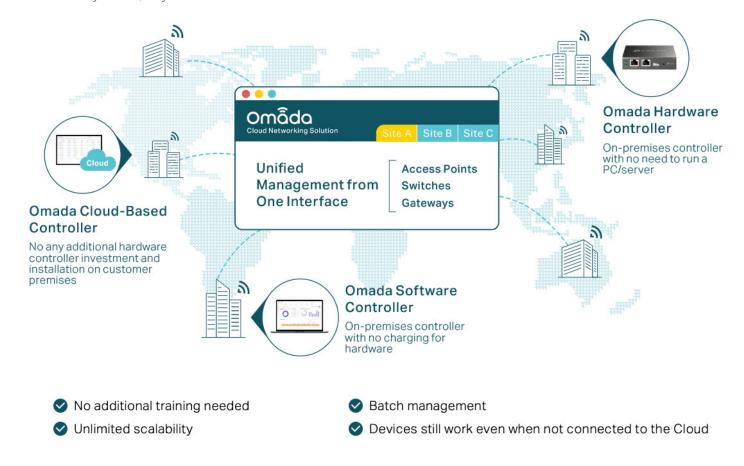






Hassle-Free Centralized Cloud Management

100% centralized cloud management of the whole network from different sites——all controlled from a single interface anywhere, anytime.



Zero-Touch Provisioning for Efficient Deployment*

Omada zero-touch provisioning allows remotely deployment and configuration of multi-site networks, so there's no need to send out an engineer for on-site configuration. The Omada Cloud ensures efficient deployment with lower costs.



 $[\]hbox{* Zero-Touch Provisioning is supported when using Omada-Cloud Based Controller.}\\$



Al-Driven Technology for Stronger Performance and Easy Network Maintenance

Intelligent Network Analysis, Warning, and Optimization*

- Analyzes potential network problems and sends optimization suggestions for higher network efficiency
- Locates network faults, warns and notify users, and generates solutions to reduce network risk



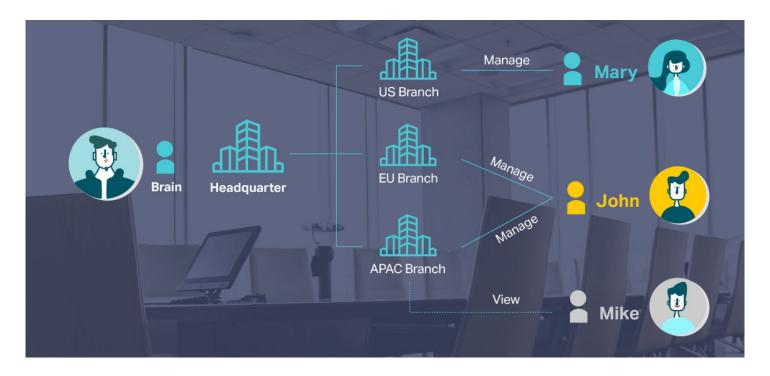
Auto Channel Selection and Power Adjustment

Provides powerful wireless performance while greatly reducing Wi-Fi interference by automatically adjusting the channel settings and transmission power levels of neighboring APs in the same network.



Assign Different Management Roles

Multi-user privilege assignment is available to increase management efficiency and security. Multi-person management, multi-level permissions, and the ability to add admins as needed, enable flexible network operation and maintenance.

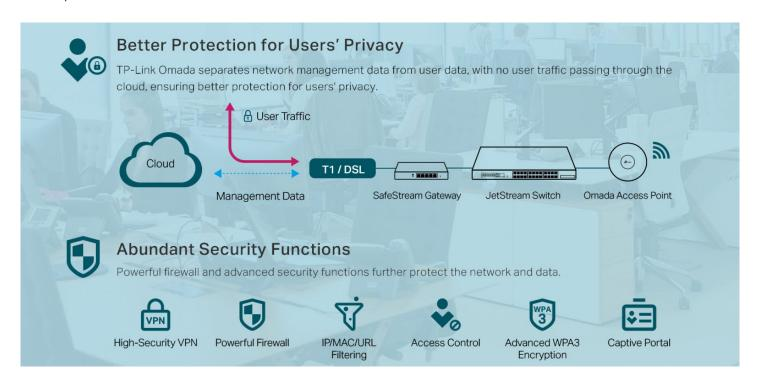


Easy and Intelligent Network Monitoring

The easy-to-use dashboard makes it easy to see your real-time network status; check network usage and traffic distribution; receive network condition logs, abnormal event warnings, and notifications; or even track key data for better business results. Network topology helps IP admins quickly see and troubleshoot connection at a glance.



Comprehensive Protection for the Whole Network



Multiple Factors Guarantee Higher Reliability

Higher reliability of cloud service is guaranteed with 99.9% SLA availability, 24/7 automated fault detection, geographically isolated backup servers, and reliable product quality. Your network functions even if management traffic is interrupted.



Reliable Connections Even with High-Density Clients

Equipped with enterprise chipsets, dedicated antennas, advanced RF functions, auto channel selection, and power adjustment, Omada APs have high concurrency capacities for remarkable performance in high-density environments.



EAP Product Features

Easy-Mount Design

The Ceiling Mount EAP's elegant appearance and easy-mount design promote fast installation on any wall or ceiling surface, and allow it to blend in seamlessly with most interior decorating styles. The slimline, inconspicuous Wall Plate EAP can be easily installed into any standard EU/US wall junction box or 86 mm wall junction box.

PoE Power Supply*

With IEEE 802.3af/at/bt PoE or Passive PoE, you can use Ethernet cables to transfer both electrical power and network data, making deployment more flexible and removing the need to install additional power cabling.

Business-Class Hardware Design

Enterprise-class chipsets offer outstanding performance and support longer running time, higher client capacity and greater range. Dedicated high-power amplifiers, specialized antennas and professionally designed RF shields ensure excellent wireless performance.

Seamless Roaming*

802.11k and 802.11v seamless roaming provide seamless switching to the access point with optimal signal when moving between APs.

Mesh*

Omada Mesh technology enables wireless connectivity between access points for extended range, making wireless deployments more flexible and convenient.

Increased Efficiency with OFDMA*

The Wi-Fi 6 and above standards use OFDMA for more efficient channel use and reduced latency. Imagine your WiFi connection as a series of delivery trucks delivering data packets to your devices. With 802.11ac Wi-Fi, each delivery truck could only deliver one parcel to one device at a time. But with OFDMA, each truck can deliver multiple parcels to multiple devices simultaneously. This vast improvement in efficiency works for both uploads and downloads.

Advanced RF Management

MU-MIMO, Airtime Fairness, Beamforming, and Band Steering Technologies guarantee optimal RF performance for business-level applications.

Easy Centralized Management

Configure and monitor hundreds of Omada EAPs with ease using the Omada controller.

- * PoE support varies by model. For detailed information, refer to the specifications.
- * Only certain devices support Seamless Roaming. For detailed information, refer to the specifications.
- * Only certain devices support Mesh. For detailed information, refer to the specifications.
- * Only 802.11ax and 802.11be devices support OFDMA.



EAP Product List

Ceiling Mount Wi-Fi 7 AP			
Picture			
Model	EAP773		
Product	US: BE11000 Ceiling Mount Wi-Fi 7 Access Point		
	EU: BE9300 Ceiling Mount Wi-Fi 7 Access Point		
Speed	US: 2.4 GHz: 574 Mbps, 5 GHz: 4320 Mbps, 6 GHz: 5760 Mbps		
	EU: 2.4 GHz: 574 Mbps, 5 GHz: 2880 Mbps, 6 GHz: 5760 Mbps		
Ethernet Port	1x 10Gbps Ethernet Port		
Power Supply	802.3bt PoE or 12V/2.5A DC		
	DC Power Adapter Is Not Included		
Internal Antennas	2.4 GHz: 2 × 3.0 dBi, 5 GHz: 2 × 3.0 dBi, 6 GHz: 2 × 3.0 dBi		

Specifications

Ceiling Mount Wi-Fi 7 AP						
	EAP773					
	US: BE11000 Ceiling Mount Wi-Fi 7 Access Point					
	EU: BE9300 Ceiling Mount Wi-Fi 7 Access Point					
LAN Interfaces	1x 10Gbps Ethernet Port					
Wi-Fi Standards	IEEE 802.11 a/b/g/n/ac/ax/be					
Maximum Data Rate	US: 574 Mbps (2.4 GHz) + 4320 Mbps (5 GHz) + 5760 Mbps (6 GHz)					
	EU: 574 Mbps (2.4 GHz) + 2880 Mbps (5 GHz) + 5760 Mbps (6 GHz)					
Wireless Client Capacity	2 GHz: 128, 5 GHz: 128, 6 GHz: 128					
Antennas	2.4 GHz: 2 × 3.0 dBi, 5 GHz: 2 × 3.0 dBi, 6 GHz: 2 × 3.0 dBi					
Bluetooth	1 × 4.0 dBi, Bluetooth 5.2					
	*Firmware update may be required.					
T D	CE: < 20 dBm (2.4 GHz, EIRP); < 23 dBm (5 GHz, band 1&band 2, EIRP); < 28 dBm (5 GHz, band 3, EIRP); < 23dBm (6 GHz, EIRP)					
Iransmit Power	FCC:< 25 dBm (2.4 GHz); < 25 dBm (5 GHz); < 23 dBm (6 GHz)					
	2.4G:					
	11ax HE20MCS0:-96dBm; 11ax HE20MCS11:-66.5dBm					
	11ax HE40MCS0:-93dBm; 11ax HE40MCS11:-64dBm					
	5G:					
	11be EHT20MCS0:-94dBm; 11be EHTMCS13:-63dBm					
	11be EHT40MCS0:-90.5dBm; 11be EHT40MCS13:-60dBm					
Reception Sensitivity	11be EHT80MCS0:-88dBm; 11be EHT80MCS13:-57.5dBm					
	11be EHT160MCS0:-85dBm; 11be EHT160MCS13:-55.5dBm					
	6G:					
	11be EHT20MCS0:-93dBm; 11be EHTMCS13:-63dBm					
	11be EHT40MCS0:-90dBm; 11be EHT40MCS13:-60dBm					
	11be EHT80MCS0:-87.5dBm; 11be EHT80MCS13:-57.5dBm					
	11be EHT160MCS0:-84dBm; 11be EHT160MCS13:-55dBm					
	11be EHT320MCS0:-81.5dBm; 11be EHT320MCS0:-52.5dBm					
Omada Software						
Controller	•					
Omada Hardware						
Controller	•					
Omada APP	•					
Captive Portal						
Authentication	•					
Access Control	•					
Maximum number of MAC	4000					
Filter						
Wireless Isolation						
between Clients	•					
VLAN	•					
	•					
3007 2010011011						
	LAN Interfaces Wi-Fi Standards Maximum Data Rate Wireless Client Capacity Antennas Bluetooth Transmit Power Reception Sensitivity Omada Software Controller Omada Hardware Controller Omada APP Captive Portal Authentication Access Control Maximum number of MAC Filter Wireless Isolation between Clients					

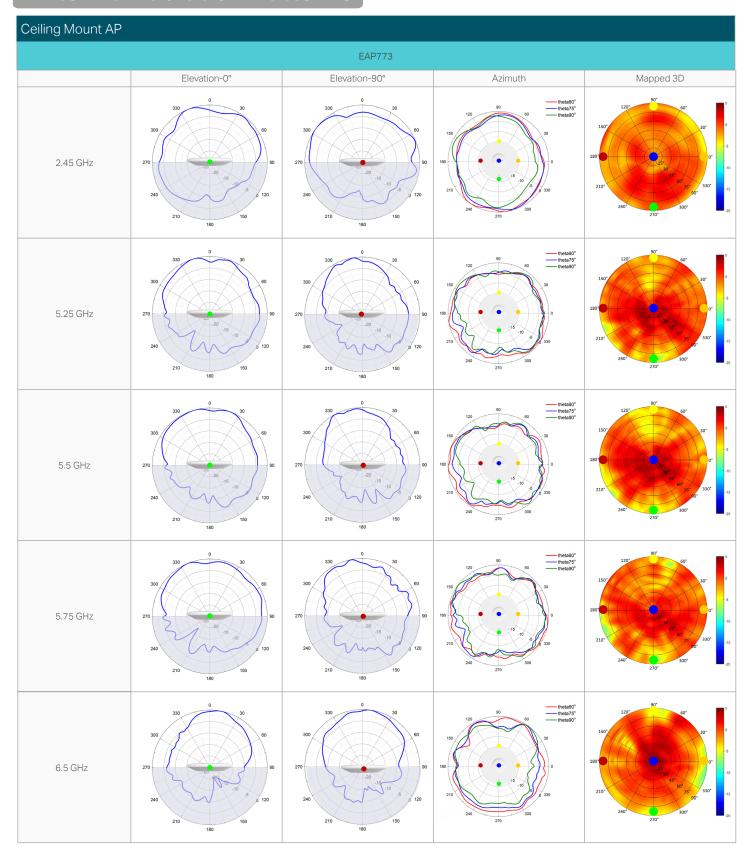
Ceiling Mount Wi-Fi 7 AP						
Model		EAP773				
	Multiple SSIDs	24 (8 on each band)				
		EU: 2G: 1~13; 5G: 36~140; 6G: 33~93				
	Channel	US: 2G:1~11; 5G: 36~165; 6G: 33~233				
	Enable/Disable Wireless	•				
	Radio					
	Enable/Disable SSID	•				
	Broadcast					
	Guest Network	•				
	Automatic Channel	•				
	Assignment					
	Transmit Power Control	Adjust transmit Power on dBm				
	QoS (WMM)	•				
Wireless	Seamless Roaming	•				
Function	Mesh	•				
	Beamforming					
	MU-MIMO	2*2 DL/UL MU-MIMO				
	OFDMA	DL/UL OFDMA				
	Rate Limit	Based on SSID/Client				
	Load Balance	•				
	Airtime Fairness	•				
	Band Steering	•				
	RADIUS Accounting	•				
	MAC Authentication	•				
	Reboot Schedule	•				
	Wireless Schedule	•				
	Wireless Statistics	•				
	Static IP/Dynamic IP	•				
		5G Band: EU: 8Mbps to 2882Mbps(MCS0—MCS13,NSS=1 to 2 BE20/40/80/160)				
	802.1be	US: 8Mbps to 4324Mbps(MCS0—MCS13,NSS=1 to 2 BE20/40/80/160/240)				
	002.100	6G Band: 8Mbps to 5765Mbps(MCS0—MCS13,NSS=1 to 2 BE20/40/80/160/320)				
		2G Band: 8Mbps to 574Mbps(MCS0—MCS11,NSS=1 to 2 HE20/40)				
	802.11ax	5G Band: 8Mbps to 2402Mbps(MCS0—MCS11, NSS=1 to 2 HE20/40/80/160)				
		6G Band: 8Mbps to 2402Mbps(MCS0—MCS11, NSS=1 to 2 HE20/40/80/160)				
Support Data						
Rates						
	802.11ac	6.5Mbps to 2166.7Mbps(MCS0—MCS11,NSS=1 to 2 VHT20/40/80/160)				
	802.11n	6.5Mbps to 300Mbps(MCS0—MCS15,HT20/40)				
	802.11g	6, 9, 12, 18, 24, 36, 48 ,54 Mbps				
	802.11b	1, 2, 5.5, 11 Mbps				
	802.11a	6, 9, 12, 18, 24, 36, 48 ,54 Mbps				
		I Company of the Comp				



Ceiling Mo	Ceiling Mount Wi-Fi 7 AP						
Model		EAP773					
Management	LED ON/OFF Control Management MAC Access Control Web-based Management SNMP SSH Restore & Backup Firmware update via Web NTP System Log Email Alerts	• • • • • • • • • • • • • • • • • • •					
Physical & Environment	Power Supply	802.3bt PoE or 12V/2.5A DC DC Power Adapter Is Not Included					
	Maximum Power Consumption	Support Smart Power Comsuption Management EU: 24.05 W (802.3bt, full functionality); 20.92 W (12/2.5A, full functionality); 22.4 W (802.3at decrease 6GHz Power); 10.1. W (802.3af, radio off, only main chip and LAN working) US: 25.94 W (802.3bt, full functionality); 22.57 W (12/2.5A, full functionality); 23.4 W (802.3at decrease 6GHz Power); 10.1 W (802.3af, radio off, only main chip and LAN working)					
	Reset	•					
	Mounting	Ceiling / Wall mouting (Kits included)					
Others	Certifications	CE, FCC, RoHS, IC					
	Dimensions (W x D x H)	220 x 220 x 32.5 mm					
	Net Weight	736g					
	Enclosure Material / Rack Material	Top cover: PC Bottom shell: aluminum alloy Mounting rack: stainless steel					
	Lightning Protection	2KV					
	Environment	Operating Temperature: 0 °C-40 °C (32 °F-104 °F); Storage Temperature: -40 °C-70 °C (-40 °F-158 °F); Operating Humidity: 10%-90% non-condensing; Storage Humidity: 5%-90% non-condensing;					



Antenna Radiation Patterns



Disclaimers

Wireless Speed and Range Disclaimer

Maximum wireless transmission rates are the physical rates derived from IEEE Standard 802.11 specifications. Range and coverage specifications were defined according to test results under normal usage conditions. Actual wireless transmission rate and wireless coverageare not guaranteed, and will vary as a result of 1) environmental factors, including building materials, physical objects and obstacles, 2) network conditions, including local interference, volume and density of traffic, product location, network complexity, and network overhead and 3) client limitations, including rated performance, location, connection quality, and client condition.

Wireless Client Capacity Disclaimer

Wireless client capacity specifications were defined according to test results under normal usage conditions. Actual wireless client capacity is not guaranteed, and will vary as a result of 1) environmental factors, including building materials, physical objects and obstacles, 2) network conditions, including local interference, volume and density of traffic, product location, network complexity, and network overhead and 3) client limitations, including rated performance, location, connection quality, and client condition.

Ethernet Port Limitation Disclaimer

Actual network speed may be limited by the rate of the product's Ethernet WAN or LAN port, the rate supported by the network cable, Internet service provider factors and other environmental conditions.

MU-MIMO Disclaimer

(Only for certain devices)

MU-MIMO capability requires client devices that also support MU-MIMO.

Seamless Roaming Disclaimer

(Only for certain devices)

Seamless roaming requires both the access point and client devices to support 802.11k and 802.11v protocols.

Lightning and Electro-Static Discharge Protection Disclaimer

(Only for outdoor devices)

Protection against lightning and electro-static discharge may be achieved through proper product setup, grounding and cable shielding. Refer to the instruction manual and consult an IT professional to assist with setting up this product.

PoE Disclaimer

PoE budget calculations are based on laboratory testing. Actual PoE power budget is not guaranteed and will vary as a result of client limitations and environmental factors.

Some models featured in this guide may be unavailable in your country or region. Visit TP-Link website for local sales information: www.tp-link.com. Specifications are subject to change without notice.

© 2023 TP-Link

