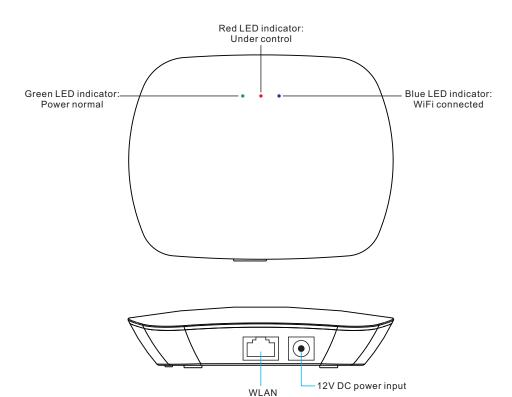


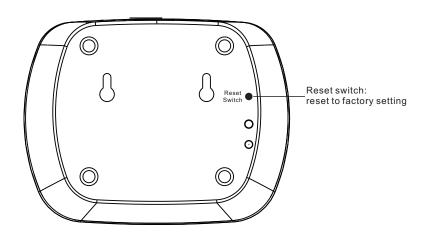




Important: Read All Instructions Prior to Installation

Function introduction





Product Data

Output	RF signal
Operation Frequency	2.4G
Power Supply	12VDC
Operating temperature	0-40°C
Relative humidity	8% to 80%
Dimensions	110x85x24.2mm

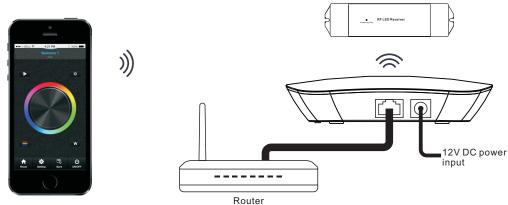
- The convertor works with RF receiver series to be controlled by IOS or Android system via WIFI.
- Waterproof grade: IP20

Safety & Warnings

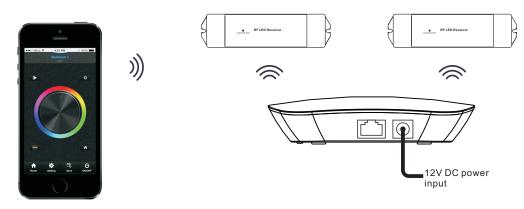
- DO NOT install with power applied to device.
- DO NOT expose the device to moisture.

Wiring diagram

Method 1:Connect your cell phone with your home net router(WiFi-RF)



Method 2:Connect your cell phone with the convertor(WiFi -RF)



Operation

1.Download application from 'app store' or 'google play' by searching 'easylighting' or scanning following QR codes.





2.If the convertor has connected with router, then connect your cell phone to your router network.If the convertor did not connect with router, then connect your cell phone to the convertor network directly. (Password:0123456789)

103

3. Open the easylighting application and operate according the application manual.