

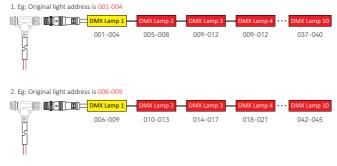
1. Features

- Compatible and extend DMX512 (1990) signal protocol
- High accurate decoding, Decode DMX512 signal (200K-750Kbps) easily
- Parallel control, support 1024 channel
- Auto editing and setting up light address quickly
- RGBW Mode, 256 dimming level

2. Editing address automatically

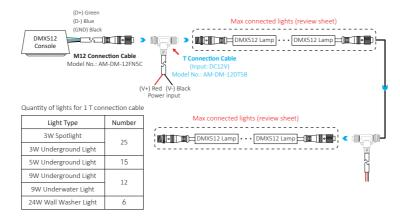
- 1. Connect all lights and power on, the rest lights after original light can get address automatically
- $2. \ Original \ light \ is \ yellow \ color \ and \ the \ rest \ lights \ are \ red \ color \ once \ address \ had \ been \ done$

Following connected DMX512 lights are RGBW type, each light need 4 address

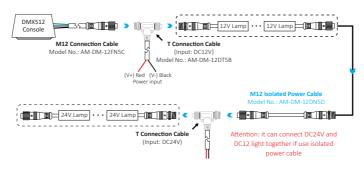


(Initial address is 001) address will be set up once the light is power on


T Connection Cable Diagram



M12 Isolated Power Cable Diagram

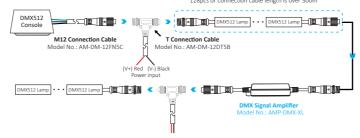


Original Address Editor Diagram



DMX Signal Amplifier Diagram

Need to connect with amplifier if quantity of lights are over 128pcs or connection cable length is over 300m



3. Attention

- 1. Please check whether the voltage of the power supply is in accordance with the Amplifier, otherwise the device will be broken.
- $2. \ Non-professional \ user \ cannot \ dismantle \ the \ device \ directly, \ otherwise \ the \ device \ will \ be \ broken.$
- 3. Original address editor must work with DMX512 console, user need to connect T connection cable with power supply once many lights need to be wired.



Scan QR code or review following link to check more details https://miboxer.com/light/video/dmx_2.html

