# MIMO-3-17



ANTENNAS | MIMO-3-17 SERIES

# 7-IN-1 TRANSPORTATION & AUTOMOTIVE ANTENNA

410 - 3800 MHz; 4X4 LTE (MIMO), 6.2 dBi; 2X2 Wi-Fi (MIMO), 7 dBi; GPS/GLONASS, 21 dBi







LTE: 6.2 dBi;

Wi-Fi: 7 dBi; GPS: 21 dBi



Increase

x Mb/s

IP 68



Omni-

Directional

Chemical

Protection



410 - 470 MHz

M2M

Machine to

Machine



4G LTE

GPS Included





5G Ready

-40°C to

+80°C

















ш



410-470 MHz 698-960 MHz: 1710-2700 MHz: 3400-3800 MHz

4X4 MIMO

Fire Resistant



2.4-2.5 GHz 5 0-6 0 GHz

3.5 CBRS Band

7-in-1 High performance multi frequency 2G/3G/4G/LTE antenna (5G

- 4X4 MIMO LTE, 2X2 MIMO Wi-Fi & GPS / GLONASS
- Ultra-wideband, includes 450 MHz and 3.5 GHz CBRS bands
- Robust and water-resistant antenna (IP 68)
- Ideal for transportation and marine use
- Multi mounting options for easy installation

# **Product Overview**

The MIMO-3-17 is a 7-in-1 high performance multi frequency antenna within a single housing, providing four cellular, two Wi-Fi and a GPS/GLONASS antenna. The four cellular MIMO antennas (for 2G/3G/4G) covers the contemporary 698 MHz to 2700 MHz bands, as well as the new emerging LTE and 5G spectrum for 450MHz and 3.5GHz CBRS bands, which is becoming popular across the various international cellular network operators for LTE. The ultra-wideband performance of the antenna allows it to be used across different operators and technologies and is ready for future cellular technologies up to 3.8 GHz for 5G applications. The antenna also provides two separate dualband Wi-Fi antennas, providing concurrent 2.4 GHz and 5 GHz on each antenna with 2x2 MIMO capability. The seventh antenna is a highperformance active GPS/GLONASS system operating down to -40°C. The MIMO-3-17 exceeds the performance of most competitors due to the attention to the design of this high-performance antenna. The radiation patterns of all radiating elements provide an excellent balance between omnidirectionality, pattern diversity and good radiation abilities at the desired elevation. This is an important criterion for the transportation and marine market, which the antenna was specifically designed for. Main applications are for commercial/industrial vehicles, marine, M2M and other IoT systems using a wide range of radio technologies, while remaining future proof over the wide frequency band.

#### **Features**

- Ultra-wideband 410MHz to 470MHz, 698MHz to 2700MHz and 3400MHz to 3800MHz bands
- Cleverly designed decorrelated antennas give superior MIMO performance in both Wi-Fi (dual band) and cellular bands
- Above features maintained from 698MHz to 5800MHz in relevant bands and the 450MHz band
- Includes high-performance GPS/GLONASS antenna
- Careful mechanical design provides ruggedness, corrosion, water, dust resistance (IP68)
- Ground plane independent: The MIMO-3 is designed with an internal ground plane, making this antenna suitable for implementation on all surface types

#### **Application Areas**

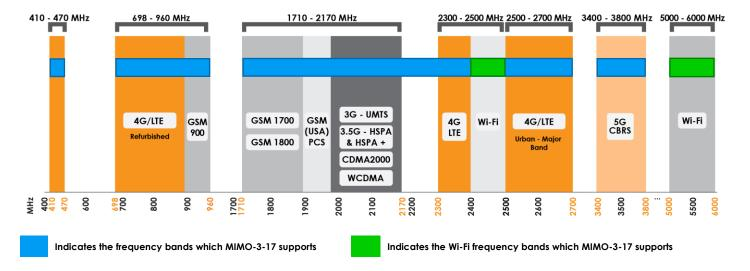
- Transport broadband and Wi-Fi distribution, automation and telemetry for Busses, Utility, Trucking & Public Safety vehicles
- Industrial factory automation, robotic machinery and other M2M systems telemetry
- Farming & Agricultural automation such as M2M & IoT
- Broadband cellular to Wi-Fi distribution for Marine / Boats (inland and near coastal vessels)
- Mining Vehicles & Machinery communications, telemetry and automation (M2M & IoT)





### Frequency Bands - Cellular & Wi-Fi

The MIMO-3-17 is suitable for the following Cellular frequency bands | 410-470 MHz | 698-960 MHz | 1710-2700 MHz | 3400-3800 MHz | and the following Wi-Fi frequency bands | 2400-2500 MHz | 5000-6000 MHz |



# Antenna Overview

Product Order Code (SKU)	A-MIMO-0003-V2-17	A-MIMO-0003-V2-17-B
Radome colour	White	Black
Ports	1 - 4 – LTE, 5 & 6 - Wi-Fi 7 - GPS	1 - 4 – LTE, 5 & 6 - Wi-Fi 7 - GPS
SISO / MIMO	4x4 MIMO – LTE 2x2 MIMO – Wi-Fi	4x4 MIMO – LTE 2x2 MIMO – Wi-Fi
Coax Cable Type	RTK-031 - LTE, Wi-Fi & GPS	RTK-031 - LTE, Wi-Fi & GPS
Coax Cable Length	2m – LTE, Wi-Fi & GPS	2m – LTE, Wi-Fi & GPS
Connector Type	SMA (M) - LTE, Wi-Fi & GPS	SMA (M) - LTE, Wi-Fi & GPS
EAN	6009710920848	6009710922125

<sup>\*</sup>The coax cable & connector are factory mounted to the antenna



**Electrical Specifications - Cellular** 

410-470 MHz Frequency bands:

698-960 MHz 1710-2700 MHz

3400-3800 MHz

Gain (max) Port 1-4: 1.5 dBi @ 410-470 MHz 2.2 dBi @ 698-960 MHz

6.2 dBi @ 1710-2700 MHz 4.8 dBi @ 3400-3800 MHz

VSWR Port 1-4: ≤2.5:1 across 90% of the bands

Feed power handling: 10 W

Input impedance: 50 Ohm (nominal)

Polarisation: Linear Vertical

0.350 dB/m @ 400 MHz Coax cable loss: 0.560 dB/m @ 900 MHz

> 0.785 dB/m @ 1800MHz 1.20 dB/m @ 3000 MHz

Path to Ground:

**GPS/Glonass Antenna Electrical Specifications** 

Frequency Range (GPS): 1575.42MHz/1600MHz

Gain (Max): 21+/-2dBi

VSWR Port 7: ≤1.5:1

DC Voltage: 2.7-3.3 V

DC Current: 5-15mA

≤1.5 dB Noise Figure:

**Nominal Impedance:** 50 Ω

Polarisation: RHCP

12dB Min f0+50MHz, Filter Out Band Attenuation: 16dBi Min f0-50MHz

2.7 - 3.3V Voltage:

Max. Power-W:

Coax cable loss: 0.71 dB/m @ 1500 MHz

Wi-Fi Electrical Specifications

2400-2500 MHz Frequency: 5000-6000 MHz

7 dBi

VSWR Port 5-6: ≤2.5:1 across 90% of the bands

Feed power handling: 10 W

Nominal input impedance: 50 Ohm (nominal)

Polarisation: 2 x Vertical linear

0.91 dB/m @ 2400 MHz Coax cable loss: 1.65 dB/m @ 5800 MHz

Path to Ground:

**Product Box Contents** 

Antenna: A-MIMO-0003-V2-17 or A-MIMO-0003-V2-17-B

Mounting bracket: Threaded Spigots (Up to 60mm

clamping thickness), Adhesive Surface Mounting & Optional Magnetic Mount

Adapters: RPSMA(m) To SMA (f)

**Mechanical Specifications** 

**Product dimensions** 253 mm x 128 mm x 144 mm

Packaged dimensions: 265 mm x 211 mm x 204 mm

Weight: 1.51 kg

Packaged weight: 1.61 kg

Radome material: UV Stable ASA

Spigot, Surface and Magnetic mount options **Mounting Type:** 

**Environmental Specifications, Certification & Approvals** 

Wind Survival:  $< 220 \, km/h$ 

Temperature Range -40°C to +80°C (Operating):

**Environmental Conditions:** Outdoor/Indoor

Water ingress protection ratio/standard:

Salt Spray: MIL-STD 810F/ASTM B117

**Operating Relative Humidity:** Up to 98%

Storage Humidity: 5% to 95% - non-condensing

-40°C to +80°C **Storage Temperature:** 

**Enclosure Flammability** UL 94-HB

Rating:

Impact resistance: IK 10

**Product Safety &** Complies with CE and RoHS standards **Environmental:** 



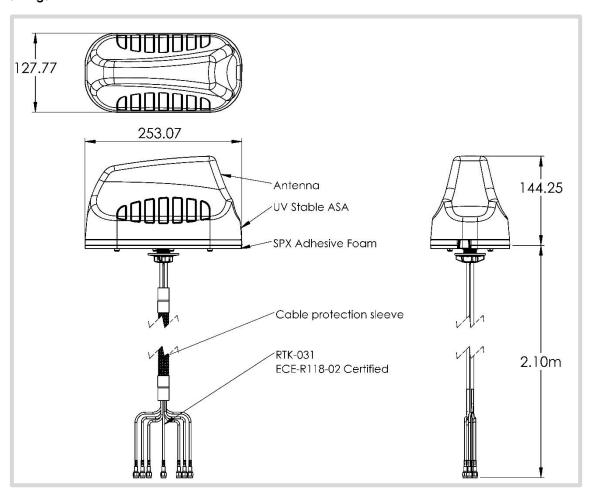


IP 68

Gain (Max):

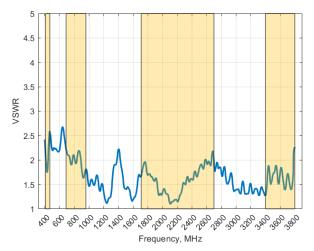


#### **Technical Drawings**



## **Antenna Performance Plots**

#### VSWR: Cellular Antenna



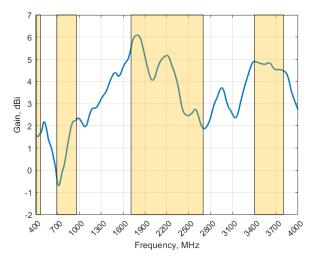
# Voltage Standing Wave Ratio (VSWR)\*

VSWR is a measure of how efficiently radio-frequency power is transmitted from a power source, through a transmission line, into a load. In an ideal system, 100% of the energy is transmitted which corresponds to a VSWR of 1:1.

The MIMO-3-17 delivers superior performance across all bands with a VSWR of  $\leq$ 2.5:1 across 90% of the bands.

\* Measured with 2m low loss cable, 650 x 650 mm ground plane, and unused ports terminated with 50  $\!\Omega$  load.

#### Gain: Cellular Antenna (EXCLUDING CABLE LOSS



### Gain+ in dBi

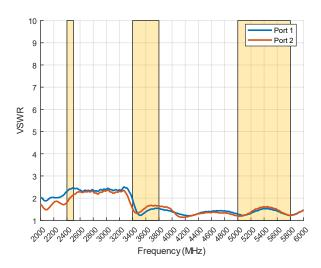
6.2 dBi is the peak gain across all bands from 410 - 3800 MHz

Gain @ 410-470 MHz:	1.5 dBi
Gain @ 698-960 MHz:	2.2 dBi
Gain @ 1710-2700 MHz:	6.2 dBi
Gain @ 3400-3800 MHz:	4.8 dBi

<sup>&</sup>lt;sup>†</sup>Antenna gain measured with polarisation aligned standard antenna



#### VSWR: Wi-Fi Antenna



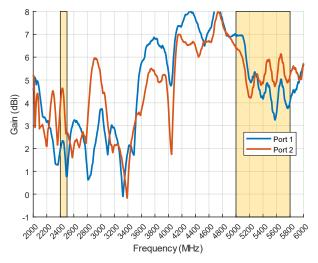
# Voltage Standing Wave Ratio (VSWR)\*

VSWR is a measure of how efficiently radio-frequency power is transmitted from a power source, through a transmission line, into a load. In an ideal system, 100% of the energy is transmitted which corresponds to a VSWR of 1:1.

The MIMO-3-17 delivers superior performance across all bands with a VSWR of  $\leq$ 2.5:1 across 90% of the bands.

\* Measured with 2m low loss cable, 650 x 650 mm ground plane, and unused ports terminated with 50  $\!\Omega$  load.

#### Gain: Wi-Fi Antenna (EXCLUDING CABLE LOSS)

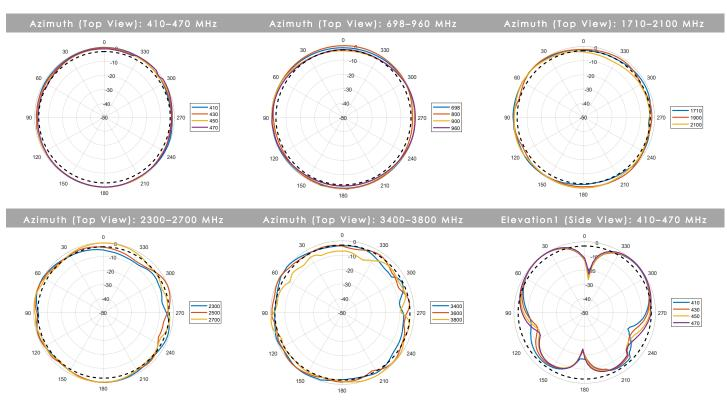


#### Gain+ in dBi

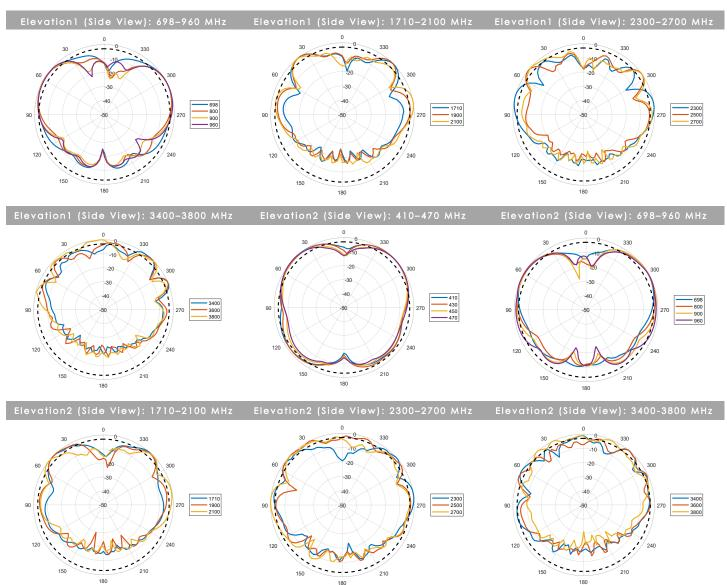
7 dBi is the peak gain across all bands from 2400 - 2500 MHz & 5000 – 6000 MHz

<sup>+</sup>Antenna gain measured with polarisation aligned standard antenna

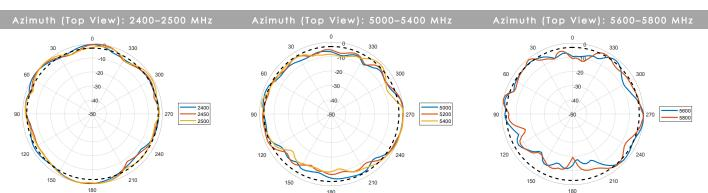
#### Radiation Patterns – Cellular



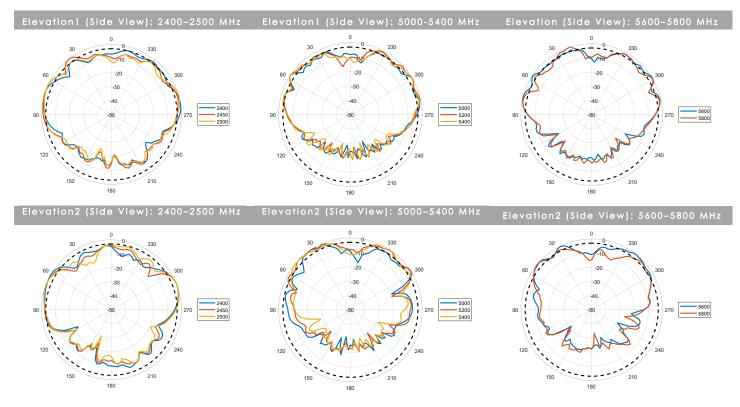




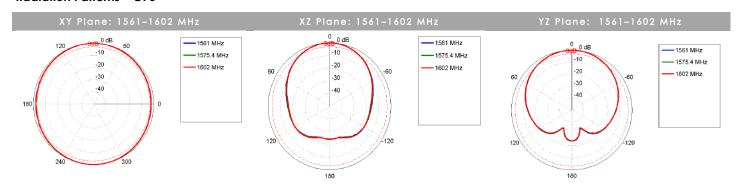
### Radiation Patterns – Wi-Fi





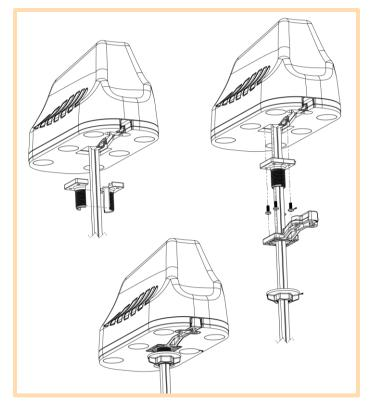


### Radiation Patterns – GPS



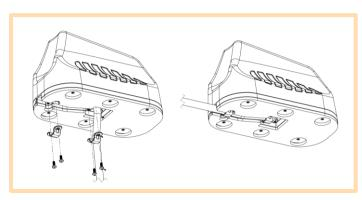


# **Mounting Options**



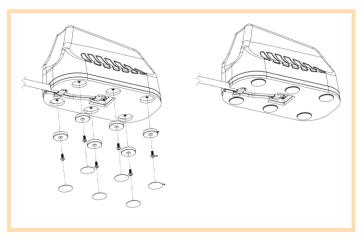
# **Standard Spigot Mount**

Threaded Spigot Mounting



### **Surface Mount**

Adhesive Surface Mounting



# **Magnetic Mount**

Optional Magnetic Base Kit



#### **Additional Accessories**



A-MBK-0001-V1.0

Magnetic Base Kit



Various Cable Extensions Available

# **Contact Poynting**

Poynting Antennas (Pty) Ltd - Head Office Unit 4, N1 Industrial Park Landmarks Avenue, Samrand, 0157 South Africa

**Phone:** +27 (0) 12 657 0050 **E-mail:** sales@poynting.co.za

# **Poynting Europe**

Regus Business Center Neue Messe Riem Kronstadter Straße 4 81677 München Germany

**Phone:** +49 89 208026538

**E-mail:** sales-europe@poynting.tech