UDAS-1



ANTENNAS | UDAS SERIES

ULTRA-WIDEBAND, CROSS-POLARISED, LEAKY FEEDER ANTENNA

617 - 960 MHz, 1710 - 3800 MHz, 5000 - 6000 MHz; 2x2 MIMO







<2:1

2x2 MIMO



Increase

x Mb/s





5G







2.4-2.5 GHz 5.0-6.0 GHz





D RE

617 - 960 MHz 1427 - 1517 MHz:

> M2M Machine to

> > Machine

1710 - 2700 MHz; 3400 - 3800 MHz: 5000 - 6000 MHz;





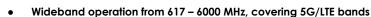


Omni-

Directional



-40°C to +70°C. Fire Resistant



- Dual-band 2.4 GHz and 5 GHz Wi-Fi coverage
- Cross-polarised, with 2X2 MIMO for improved performance
- Robust enclosure design
- Vandal, dust and water-resistant enclosure (IP 65)

Product Overview

The UDAS is a unique device that is designed to improve the router signal in an enclosed environment. The antenna is fitted between an indoor router unit and an outdoor antenna. The purpose of the antenna is to leak a small amount of the transmit or received signal into the region where the unit is installed. This enables indoor users to receive an improved signal whilst most of the power is radiated by the antenna outside.

The unit has a wideband operation and operates from 617 - 6000 MHz, covering the popular 5G/LTE bands as well as the 2.4 GHz and 5 GHz for Wi-Fi applications. The UDAS has an omni-directional radiation pattern, which ensures that the whole room or enclosed space is covered. The UDAS also offers 2x2 MIMO, where the antenna elements within the enclosure are cross-polarised, as this helps with diversity and delivers improved performance. The UDAS enclosure is made of ABS with UV stabiliser, which is a high impact resistant plastic and is also resistant to acids and other chemicals.

Features

- Wideband operation from 617 6000 MHz
- Small & low-profile design
- Omni-directional antenna
- Covers 2.4 GHz and 5 GHz Wi-Fi bands
- 2x2 MIMO capable, dual port operation
- Cross-polarised leaky feeder

Application Areas

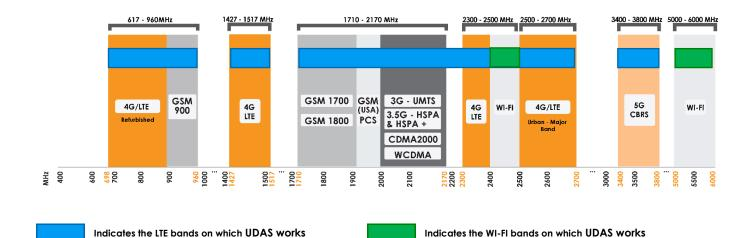
- In enclosed rooms where there is a Wi-Fi device, but no Wi-Fi signal (because the device is connected to an outdoor antenna)
- Transport (Busses, Trains & Public Safety)
- Smart buildings: climate control, access control, security, irrigation





Frequency Bands

The UDAS is an omni-directional antenna that works from 617–960 MHz | 1427-1517 MHz | 1710-2700 MHz | 3400-3800 MHz | and the following Wi-Fi frequency bands | 2400-2500 MHz | and | 5000-6000 MHz |



Antenna Overview

	Wi Fi
Ports	4
SISO / MIMO	MIMO
Frequency Bands	617 - 6000 MHz
Coax Cable Type	RG58 & Rigid copper bulkhead
Coax Cable Length	0.2m
Connector Type	SMA (F)/SMA (M)

^{*}The coax cable & connector are factory mounted to the antenna



Electrical Specifications

617 - 960 MHz Frequency bands:

1427 - 1517 MHz 1710 - 2700 MHz 3400 - 3800 MHz

5000 - 6000 MHz

VSWR: <2:1

Feed power handling: 10 W

Input impedance: 50 Ohm (nominal)

Polarisation: +- 45 degrees Linearly polarisation

0.535 dB/m @ 900 MHz Coax cable loss: 0.76 dB/m @ 1500MHz

0.79 dB/m @ 1800 MHz 0.97 dB/m @ 2400 MHz 1.1 dB/m @ 3000 MHz

2.0 dB/m @ 5800 MHz

DC short: Yes

Product Box Contents

Antenna: A-UDAS-0001-V1-01

Ordering Information

Commercial name: UDAS-1

A-UDAS-0001-V1-01 Order product code:

6009710921760 EAN number:

Mechanical Specifications

95 mm x 158 mm x 39 mm **Product dimensions** (Excluding cables, connectors

and adhesive foam)

Packaged dimensions: 200 mm x 176 mm x 50 mm

Weight: TBC

Packaged weight: **TBC**

Radome material: PC-ABS with UV Stabilizer

Radome colour: Pantone - Cool Gray (11C)

Mounting Type: Surface Mount

Environmental Specifications, Certification & Approvals

Wind Survival: <160 km/h

Temperature Range (Operating): -40°C to +70°C

Environmental Conditions: Outdoor/Indoor

Water ingress protection ratio/standard: IP 65 (NEMA 4X)

MIL-STD 810F/ASTM B117 Salt Spray:

Operating Relative Humidity: Up to 98%

Storage Humidity: 5% to 95% - non-condensing

Storage Temperature: -40°C to +70°C

Enclosure Flammability Rating: UL 94-HB

Impact resistance: IK 08

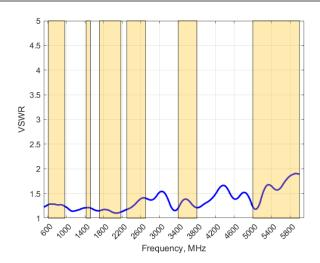
Product Safety & Complies with CE and RoHS standards **Environmental:**





Antenna Performance Plots

VSWR



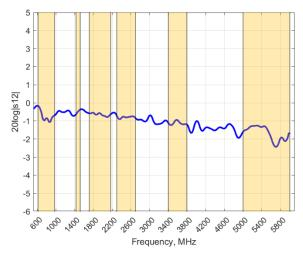
Voltage Standing Wave Ratio (VSWR)*

VSWR is a measure of how efficiently radio-frequency power is transmitted from a power source, through a transmission line, into a load. In an ideal system, 100% of the energy is transmitted which corresponds to a VSWR of 1:1.

The UDAS delivers superior performance across all bands with a VSWR of <2:1.

*VSWR measured with 0.2m low loss cable.

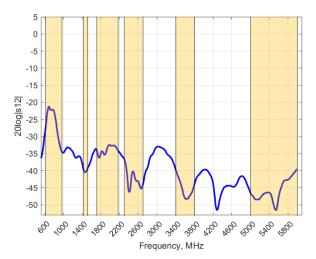
\$12 (Throughput)



\$12 Throughput

S12 throughput is a measure of how much energy is received at port 1, because of energy sent from port 2. A -3 dB value of S12 means that half the power is lost between ports 1 and 2.

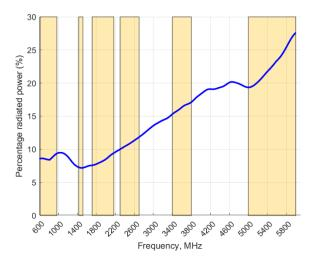
\$13 (Isolation)



\$13 Isolation

Isolation is a measurement of the amount of energy leaked from one port to another. The UDAS has cross polarised radiating elements giving more isolation and improved MIMO performance.

Percentage Radiated Power

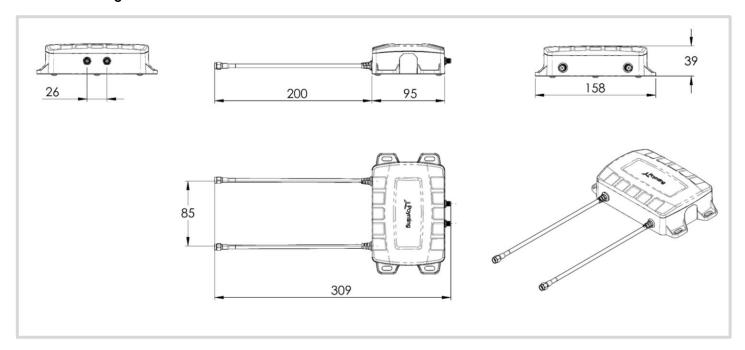


Percentage Radiated Power (PRP)

PRP is the effective radiated power of the antenna at various frequencies, excluding cable loss.




Technical Drawings





Mounting Options



Surface Mount

Using suitable fasteners (not included).



Additional Accessories

Extension Cables: Up to 15m RG58
Various connectors available
See accessories technical specifications on www.poynting.tech

Poynting Antennas (Pty) Ltd - Head Office

Unit 4, N1 Industrial Park Landmarks Avenue, Samrand, 0157 South Africa

Phone: +27 (0) 12 657 0050 **E-mail:** sales@poynting.co.za

Poynting Europe

Regus Business Center Neue Messe Riem Kronstadter Straße 4 81677 München Germany

Phone: +49 89 208026538

E-mail: sales-europe@poynting.tech

Poynting USA

1804 Owen Court, Suite 104, Mansfield, TX 76063 USA

Phone: +1 817 533-8130

E-mail: sales-us@poynting.tech