

# **TOUGH**Cable

Outdoor Carrier Class Shielded Ethernet Cable

Models: PRO, CARRIER, Connectors

Increase Performance

**Extreme Weatherproof** 

**ESD Damage Protection** 

**Extended Cable Support** 



### **TOUGH**Cable

OUTDOOR CARRIER CLASS SHIELDED

Protect your networks from the most brutal environments with Ubiquiti's industrial-grade shielded Ethernet cable, TOUGHCable.

#### **Increase Performance**

Dramatically improve your Ethernet link states, speeds, and overall performance with Ubiquiti TOUGHCables.

#### **Extreme Weatherproof**

TOUGHCables have been built to perform even in the harshest weather and environments.

#### **ESD Damage Protection**

Protect your networks from devastating electrostatic discharge (ESD) attacks.

#### **Extended Cable Support**

TOUGHCables have been developed to increase power handling performance for extended cable run lengths.



Specifically designed for use with Ubiquiti TOUGHCables and available in 100-pc. bags, TOUGHCable Connectors protect against ESD attacks and Ethernet hardware damage while allowing rapid field deployment without soldering.

### **Bulletproof your networks**

TOUGHCable is currently available in two versions: PRO Shielding Protection and CARRIER Shielding Protection.

#### **TOUGHCable PRO**

A Category 5e, outdoor, carrier-class shielded cable with an integrated ESD drain wire.

#### **TOUGHCable CARRIER**

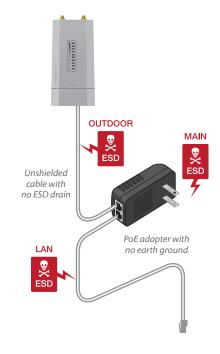
A Category 5e, outdoor, carrier-class shielded cable that features an integrated ESD drain wire, anti-crosstalk divider, and secondary shielding. It is rated to provide optimal performance on Gigabit Ethernet networks.

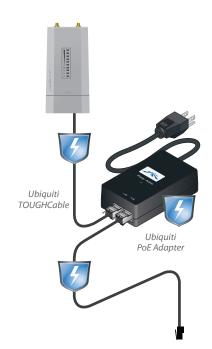
#### **Additional Information:**

- 24 AWG copper conductor pairs
- 26 AWG integrated ESD drain wire to prevent ESD attacks and damage
- PE outdoor-rated, weatherproof jacket
- Multi-layered shielding
- Available in lengths of 1000 ft (304.8 m)

ESD attacks are the leading cause for device failures. The diagram below illustrates the areas vulnerable to ESD attacks in a network.

By using a grounded Ubiquiti Power over Ethernet (PoE) Adapter along with Ubiquiti TOUGHCable and TOUGHCable Connectors, you can effectively protect against ESD attacks.



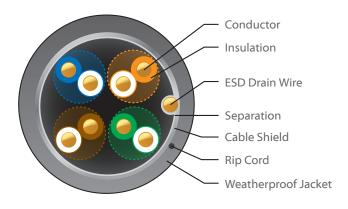


## **TOUGHCablePRO**

### **Specifications**

TOUGHCable PRO Specifications							
	Cable	CAT5e, Shielded					
	Ethernet Support	Up to 1 Gbps					
	Conductor Wire Gauge	24 AWG					
	Conductor	Solid Bare Copper					
	Conductor Diameter	$0.500 \pm 0.005 \mathrm{mm}$					
no	Insulation Type	Solid PE					
Protection	Insulation Thickness	AVG: 0.26 mm, MIN: 0.25 mm					
Prot	Insulation Diameter	1.04 ± 0.03 mm					
	Separation (Polyester Wrapping)	Thick: 0.025 mm, Extent: 20 mm					
Shielding	Anti-Crosstalk Divider	None					
Level 1 Shi	Cable Shield (Aluminum Foil)	Thick: 0.060 mm, Extent: 18 mm					
	ESD Drain Wire	0.4 CCS					
	Rip Cord	Yes					
	Jacket Material	PE					
	Jacket Thickness	AVG: 0.50 mm, MIN: 0.46 mm					
	Jacket Outer Diameter	$6.0 \pm 0.30  \text{mm}$					
	Jacket Color	Gray					
	Reference Standard	ISO/IEC 11801, TIA/EIA568B.2					

PRO Performance								
Frequency (MHz)	RL (dB) min.	Attenuation (dB/100 m)	NEXT/PSNEXT (dB)	ACR (dB)	ELFEXT/PSELFEXT (dB/100 m)			
1	17.0	2.03	62.30	60.30	60.75			
4	18.8	4.04	53.26	49.20	48.71			
8	19.7	5.76	48.75	43.00	42.69			
10	20.0	6.46	47.30	40.80	40.75			
16	20.0	8.24	44.30	36.10	36.67			
20	20.0	9.26	42.78	33.50	34.73			
25	19.3	10.41	41.33	30.90	32.79			
31.25	18.6	11.72	39.87	28.20	30.86			
62.5	16.5	16.99	35.36	18.40	24.83			
100	15.1	21.97	32.29	10.30	20.75			
150	13.80	23.40	18.60/30.30	8.30	17.60/18.50			

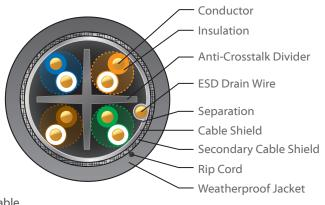


### **TOUGH**CableCARRIER

### **Specifications**

		TOUGHCable CARRIER Specifications		
	Cable	CAT5e, Shielded		
	Ethernet Support	Up to 1 Gbps		
	Conductor Wire Gauge	24 AWG		
	Conductor	Solid Bare Copper		
	Conductor Diameter	$0.500 \pm 0.005 \text{ mm}$		
	Insulation Type	Solid PE		
tior	Insulation Thickness	AVG: 0.295 mm, MIN: 0.29 mm		
Shielding Protection	Insulation Diameter	1.16 ± 0.02 mm		
g Pro	Separation (Polyester Wrapping)	Thick: 0.025 mm, Extent: 20 mm		
ding	Anti-Crosstalk Divider	LDPE: 4.2*0.3 mm		
hiel	Cable Shield (Aluminum Foil)	Thick: 0.060 mm, Extent: 20 mm		
~	ESD Drain Wire	0.4 TC		
Level	Rip Cord	Yes		
	Secondary Cable Shield (Braid)	16*8*0.16AA Density: 95%		
	Jacket Material	PE		
	Jacket Thickness	AVG: 0.52 mm, MIN: 0.46 mm		
	Jacket Outer Diameter	6.8 ± 0.30 mm		
	Jacket Color	Gray		
	Reference Standard	ISO/IEC 11801, TIA/EIA568B.2		

CARRIER Performance							
Frequency (MHz)	RL (dB) min.	Attenuation (dB/100 m)	NEXT/PSNEXT (dB)	ACR (dB)	ELFEXT/PSELFEXT (dB/100 m)		
1	18.0	1.93	65.30	60.30	61.00		
4	19.9	3.90	56.27	49.20	48.96		
8	20.7	5.50	51.75	43.00	42.94		
10	21.0	6.30	50.30	40.80	41.00		
16	21.0	8.00	47.24	36.10	36.92		
20	21.0	9.00	45.78	33.50	34.98		
25	20.3	10.20	44.33	30.90	33.04		
31.25	19.5	11.50	42.88	28.20	31.10		
62.5	19.0	16.70	38.36	18.40	25.08		
100	18.3	21.70	35.30	10.30	21.00		
200	16.5	32.20	30.78/27.78	7.60	17.78/14.98		





TERMS OF USE: The Ubiquiti radio device must be professionally installed. Shielded Ethernet cable and earth grounding must be used as conditions of product warranty. It is the installer's responsibility to follow local country regulations, including operation within legal frequency channels, output power, and Dynamic Frequency Selection (DFS) requirements.

For further information, please visit www.ubnt.com.

All specifications in this document are subject to change without notice.

PH032912

© 2012 Ubiquiti Networks, Inc. All rights reserved.