PUCK-5



ANTENNAS | PUCK-5 SERIES

5-IN-1 TRANSPORTATION & IOT/M2M ANTENNA

698 - 3800 MHz; 2X2 LTE (MIMO), 6 dBi; 2X2 Wi-Fi (MIMO), 7.5 dBi; GPS/GLONASS, 21 dBi





5.0-6.0 GHz





Omni-

Directional



Machine to

Machine



4G LTE



5G Ready





ΙοΤ



3.5₺







698-960 MHz; 1700-2700 MHz: GPS: 21 dB 3200-3800 MHz







2x2 MIMO

GPS included

IP 68

CBRS Band

5-in-1 LTE high performance multi frequency 2G/3G/4G/LTE antenna (5G Ready)

- LTE (2X2 MIMO), Dual-band Wi-Fi (2X2 MIMO), GPS/GLONASS
- Wideband covers wide frequency band, incl. 3.5 GHz CBRS band
- Ground plane independent
- Robust, vandal resistant and waterproof (IP 68)
- Ideal for transportation, marine and IoT/M2M use
- Ultra-versatile mounting options for easy installation

Product Overview

Poynting's new PUCK antenna offers a small profile antenna for use in the IoT/M2M, Smart Meter, Smart Utilities, Transportation, Marine and the Agricultural/Farming markets. The PUCK-5 consists of a 5-in-1 antenna system within a single housing, featuring 2X2 MIMO LTE, 2X2 MIMO Wi-Fi (Dual-band 2.4 GHz & 5 GHz) and GPS/GLONASS. The 2x Cellular MIMO antennas (for 2G/3G/4G) cover the 698 MHz to 3800 MHz band, this includes the most popular international LTE bands. The antenna provides two separate dual-band Wi-Fi antennas offering concurrent 2.4GHz and 5 GHz bands, capable of 802.11n and 802.11ac/ax with 2x2 MIMO. The fifth antenna is a high-performance active GPS/GLONASS system operating at temperatures as low as -40°C. The PUCK exceeds the performance of many competitors due to the attention to design of this high-performance antenna. The radiation patterns of all radiating elements provide an excellent balance between omnidirectionality, pattern diversity and good radiation abilities at the desired elevation, which is often overlooked in such a small size antenna. Despite its small size, this antenna provides excellent performance especially at the higher frequency bands, where performance is critical for LTE throughput and connection stability. This antenna is designed so that both the LTE ports are connected to the router/device to ensure the best performance. Please see other derivatives of the PUCK range that are more suitable for a SISO application.

Features

- Small & Low-Profile (100mm x h 36mm)
- Careful mechanical design provides ruggedness, corrosion, water, dust resistance (IP68)
- Fire Resistant
- **UV Stable Enclosure**
- Ground plane independent performs consistently with and without a ground plane
- 5G Ready; includes 3.2GHz to 3.8GHz CBRS Band
- Easy installation; multi implementation options (as standard)
 - Spigot Mount
 - Magnetic Mount
 - Adhesive Tape Mount
 - **Bracket Mount**

Application Areas

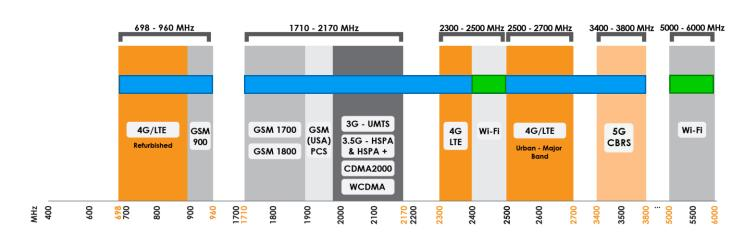
- Smart Utilities: Smart Power, Gas & Water Metering
- Smart Buildings: Climate control, access control, security, irrigation
- Digital Signage
- Warehouses & Logistic systems
- Industrial factory automation, robotic machinery and other M2M systems
- Transport (Busses, Utility & Public Safety)
- Mining Vehicles & Machinery communications, telemetry and automation (M2M & IoT)
- Agricultural machinery
- Marine: small boats, yachts near to coastlines or inner waters.





Frequency Bands – Cellular & Wi-Fi

The PUCK-5 is suitable for the following Cellular frequency bands | 698-960 MHz | 1710-3800 MHz | and the following Wi-Fi frequency bands | 2400-2500 MHz | 5000-6000 MHz |





Indicates the 5G/LTE bands on which PUCK-5 works



Indicates the Wi-Fi bands on which PUCK-5 works

Antenna Derivatives

Product Order Code (SKU)	A-PUCK-0005-V1-01	A-PUCK-0005-V1-01-W
Radome colour	Black	White
Ports	5	5
SISO / MIMO	2x2 MIMO	2x2 MIMO
Coax Cable Type	RTK-031	RTK-031
Coax Cable Length	2m	2m
Connector Type	SMA (M)	SMA (M)
EAN	6009880915170	6009710920817

^{*}The coax cable & connector are factory mounted to the antenna

VSWR:



Electrical Specifications - Cellular

698-960 MHz Frequency bands: 1710-2700 MHz

3200-3800 MHz

Gain (max) Port 1 & 2: -1dBi @ 698-960 MHz

6dBi @ 1710-2700 MHz 6dBi @ 3200-3800 MHz

VSWR Port 1 & 2: ≤2.5:1 over 85% of the band

Feed power handling: 10 W

Input impedance: 50 Ohm (nominal)

Polarisation: Linear Vertical

0.56 dB/m @ 900 MHz Coax cable loss: 0.72 dB/m @ 1800 MHz

1.2 dB/m @ 3000 MHz

≤1.5:1

DC Short: Yes

GPS/Glonass Antenna Electrical Specifications

Frequency Range (GPS): 1575.42MHz/1600MHz

Gain (Max): 21+/-2dBi

2.7-3.3 V DC Voltage:

DC Current: 5-15mA

Noise Figure: ≤1.5 dB

Nominal Impedance: 50 Ω

Polarisation: RHCP

12dB Min f0+50MHz, Filter Out Band Attenuation: 16dBi Min f0-50MHz

Cable: RTK-031

SMA male Connector:

Voltage: 2.7 - 3.3V

Max. Power-W:

Coax cable loss: 0.65 dB/m @ 1500 MHz

Wi-Fi Electrical Specifications

2400-2500 MHz Frequency: 5000-6000 MHz 5dBi @ 2400-2500 MHz Gain (Max) Port 1 & 2: 7.5dBi @ 5000-6000 MHz

VSWR Port 1 & 2: ≤2:1 over 95% of the band

Feed power handling: 10 W

Nominal input impedance: 50 Ohm (nominal)

Polarisation: Linear Vertical

0.88 dB/m @ 2400 MHz Coax cable loss: 1.65 dB/m @ 5800 MHz

Path to Ground:

Product Box Contents

Antenna: A-PUCK-0005-V1-01

Mounting bracket: Ø20 Threaded Spigots (Up to 60mm clamping thickness), Adhesive Surface

Mounting & Magnetic Mount

2x RP-SMA(m) To SMA (f) Adapters:

Mechanical Specifications

Product dimensions Ø99.3 mm x 36 mm

Packaged dimensions: 150 mm x 150mm x 120mm

Weight: 0.523kg

Packaged weight: 0.654kg

Radome material: PC+ABS (Halogen free)

Mounting Type: Ø20 Threaded Spigot, Pole, Wall, Surface and

Magnetic mount

Environmental Specifications, Certification & Approvals

Wind Survival: ≤220 km/h

Temperature Range -40°C to +80°C

(Operating):

Environmental Conditions: Outdoor/Indoor

Water ingress protection IP 68 - 30 minutes up to 1.5m

ratio/standard:

Salt Spray: MIL-STD 810F/ASTM B117

Operating Relative Humidity: Up to 98%

Storage Humidity: 5% to 95% - non-condensing

Storage Temperature: -40°C to +80°C

Enclosure Flammability UL 94-HB, ECE-R118.02 Certified cables

Rating:

Impact resistance: IK 10

Product Safety & Complies with CE and RoHS standards **Environmental:**



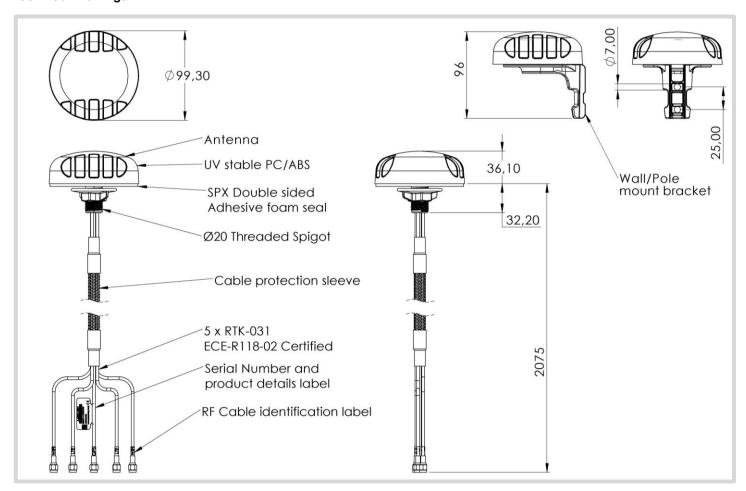




Yes



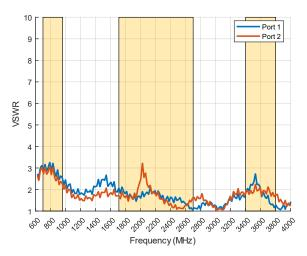
Technical Drawings





Antenna Performance Plots

VSWR: Cellular Antenna



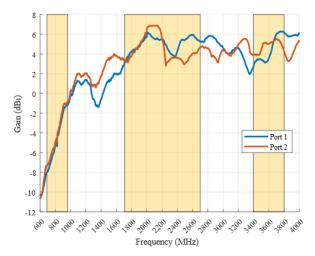
Voltage Standing Wave Ratio (VSWR)*

VSWR is a measure of how efficiently radio-frequency power is transmitted from a power source, through a transmission line, into a load. In an ideal system, 100% of the energy is transmitted which corresponds to a VSWR of 1:1.

The PUCK-5 delivers superior performance across all bands with a VSWR of \leq 2.5:1 over 85% of the band

*Measured with 2m low loss cable

Gain: Cellular Antenno

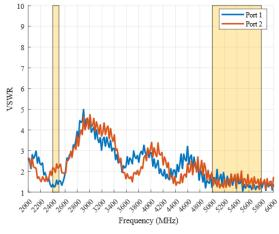


Gain in dBi

6 dBi is the peak gain across all bands from 698-960, 1710-2700 & 3400-3800 MHz

Peak Gain @ 698-960MHz:	-1 dBi
Peak Gain @ 1710-2700MHz:	6 dBi
Peak Gain @ 3400-3800MHz:	6 dBi

VSWR: Wi-Fi Antenno



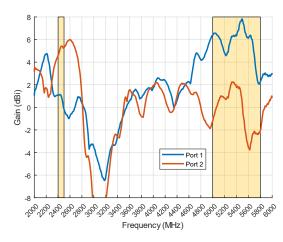
Voltage Standing Wave Ratio (VSWR)*

VSWR is a measure of how efficiently radio-frequency power is transmitted from a power source, through a transmission line, into a load. In an ideal system, 100% of the energy is transmitted which corresponds to a VSWR of 1:1.

The PUCK-5 delivers superior performance across all bands with a VSWR of \leq 2:1 over 95% of the band

*Measured with 2m low loss cable

<u>Gain</u>: Wi-Fi Antenna



Gain in dBi

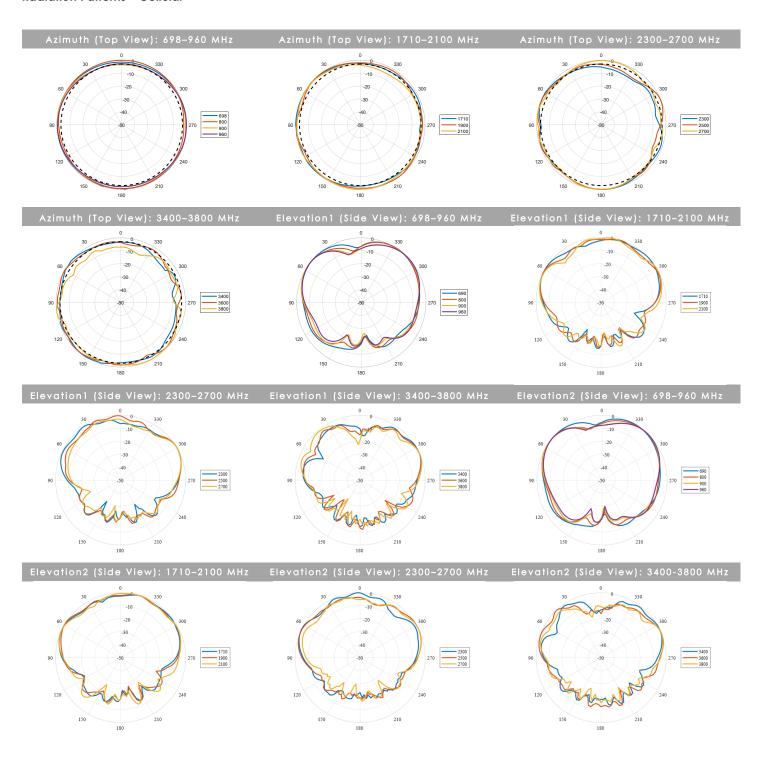
 $7.5~\mathrm{dBi}$ is the peak gain across all bands from 2400-2500 & 5000 – 5800 MHz

Peak Gain @2400-2500MHz:	5 dBi
Peak Gain @5000-5800MHz:	7.5 dBi

^{*}Measured with 50Ω load terminated to unused port

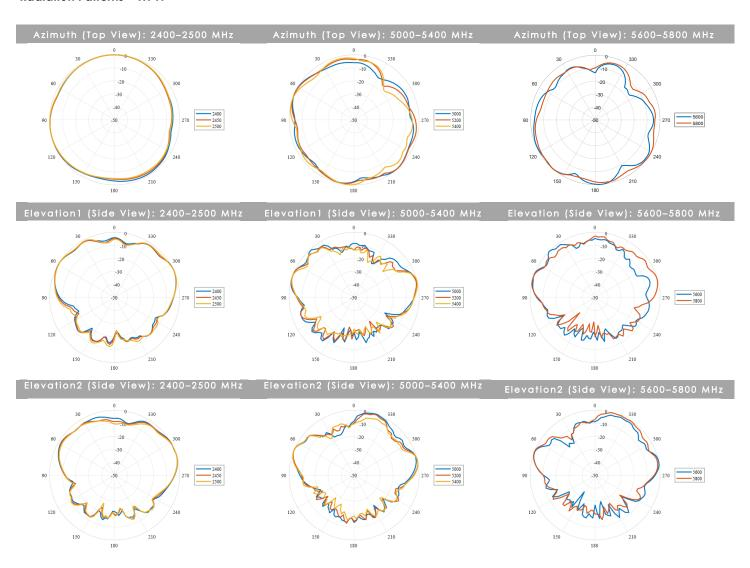


Radiation Patterns – Cellular

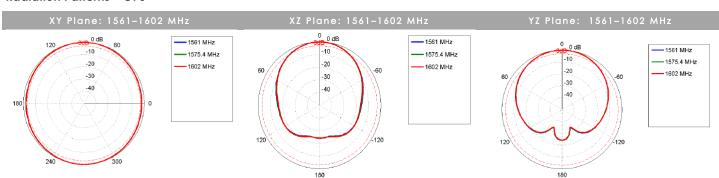




Radiation Patterns – Wi-Fi



Radiation Patterns – GPS





Mounting Options

Many Mounting Possibilities – included as standard

Poynting's new PUCK antenna range provides easy installation with the multiple mounting options. This includes as standard:

- Spigot Mount two different lengths included (40mm & 80mm)
- Vertical Pole mount (inner & outer mounting for smaller and larger poles)
- Horizontal Pole Mount (e.g. marine rails)
- Magnetic Mount
- Surface Mount (Double Sided Tape)
- Wall Mount



Spigot Mount

Removable 40mm & 80mm threaded spigot (included)



Vertical Pole Mount

Pole/Wall Mounting bracket (included)



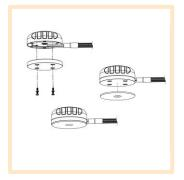
Magnetic Mount

Magnetic Base (included)
For temporary and low
mobility installations.



Horizontal Pole Mount

Pole/Wall Mounting bracket (included)



Surface Mount

Adhesive Surface Mounting (included) or can also be directly secured with longer M4 bolts (not included) to the female threaded inserts located in the antenna base



Wall Mount

Pole/Wall Mounting bracket (included)



Additional Accessories

See accessories technical specifications on www.poynting.tech

Contact Poynting

Poynting Antennas (Pty) Ltd - Head Office Unit 4, N1 Industrial Park Landmarks Avenue, Samrand, 0157 South Africa

Phone: +27 (0) 12 657 0050 **E-mail:** sales@poynting.co.za

Poynting Europe

Regus Business Center Neue Messe Riem Kronstadter Straße 4 81677 München Germany

Phone: +49 89 208026538

E-mail: sales-europe@poynting.tech