RF Naked Wall Mounted Remote

09.2805N.04118

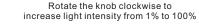
Product Data

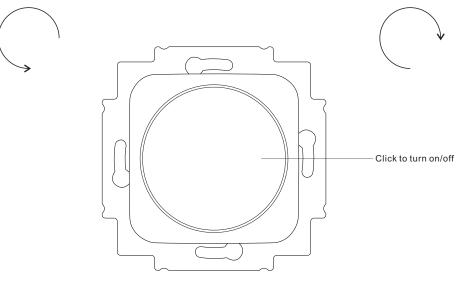
F© (€		(YL)	w.
-------	--	------	----

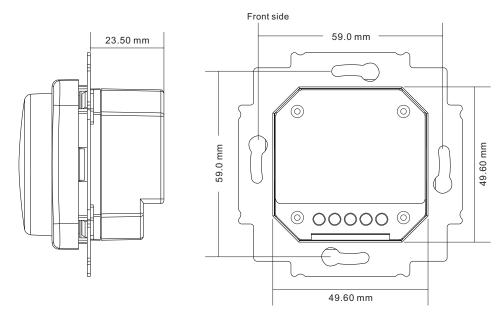
Important: Read All Instructions Prior to Installation

Function introduction

Rotate the knob counterclockwise to decrease light intensity from 100% to 1%.







Output	RF signal
Operation Frequency	868/915/434MHz
Power Supply	3V(1xCR2032 battery)
Operating temperature	0-40°C
Relative humidity	8% to 80%
Dimensions	71.5x71.5x46.4mm

- Control 1 zone
- Single color controller
- Compatible with all universal series RF receivers
- 1 receiver can be paired by max 8 different remote controls.
- Waterproof grade: IP20

Safety & Warnings

This device contains a button lithium battery that shall be stored and disposed properly.
DO NOT expose the device to moisture.

Operation

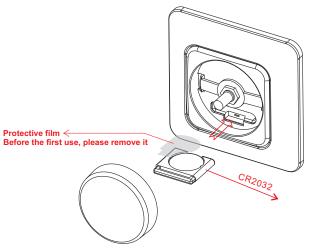
1. Pair with RF receivers:

 $\begin{array}{l} \mbox{Click "Learning Key"} \rightarrow \mbox{Rotate or click} \rightarrow \mbox{LED lights connected with} \\ \mbox{on RF receiver} \end{array} \rightarrow \mbox{The receiver is paired with} \\ \mbox{the knob} \end{array} \rightarrow \mbox{The receiver is paired with} \\ \mbox{remote successfully.} \end{array}$

2. How to delete the pairing:

Press and hold down "Learning Key" on the receiver for over 3 seconds until connected LED lights flicker twice, which means the pairing is deleted successfully.

Installation



The key part of this controller is a universal, extremely rotary standard switch element that can be integrated in numerous frames by different manufactures as below list:

BEKER	S1, B1, B3, B7 glass
GIRA	Standard55, E2, Event, Esprit
JUNG	A500, Aplus
MERTEN	M-smart, M-Arc, M-Plan